# University of Illinois at Springfield

#### **Dashboard Indicators**

TUITION AND FEES AND FINANCIAL AID UPDATES BY:
UNIVERSITY OFFICE FOR PLANNING AND BUDGETING
JANUARY 5, 2016

PRESENTED BY:
CHANCELLOR SUSAN J. KOCH
pagental ARY 21, 2016

Reported to the Board of Trustees January 21, 2016

### **Peer Groups**

#### **University of Illinois at Springfield**

Auburn University-Montgomery (AL)

Clark University\* (Worcester, MA)

College of Charleston (SC)

Georgia College and State University (Milledgeville, GA)

Iona College\* (New Rochelle, NY)

Lake Superior State University (Sault Ste. Marie, MI)

Marist College\* (Poughkeepsie, NY)

Northern Michigan University (Marquette, MI)

Shippensburg University of Pennsylvania

State University of New York at Brockport

Trinity University (San Antonio, TX)\*

Union College (Schenectady, NY)\*

University of South Dakota

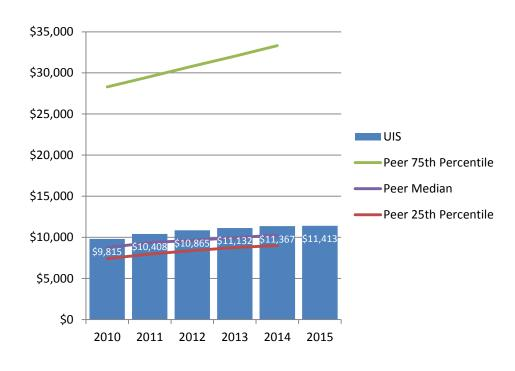
University of Wisconsin-Green Bay

<sup>\*</sup> Private Institution

### **Tuition and Financial Aid**

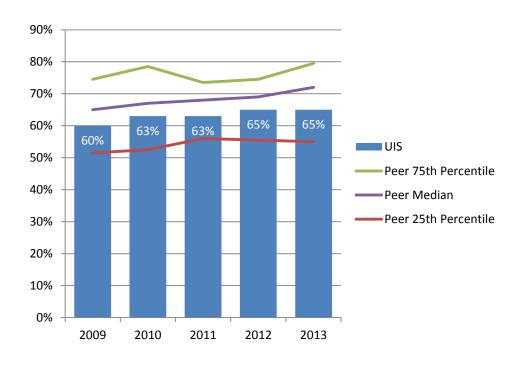


## Undergraduate In-State Tuition and Fees Per Academic Year AY 2010 – AY 2015



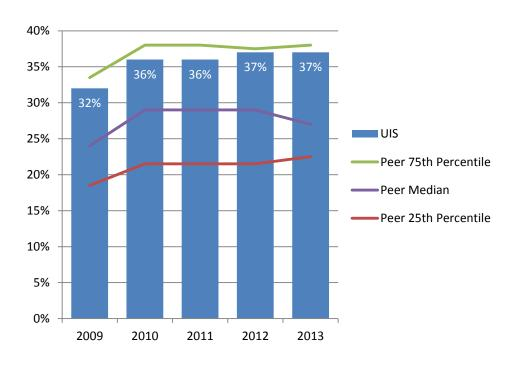
Undergraduate tuition and fees at the University of Illinois at Springfield are higher than its peer median.

## Percent Undergraduate Students Receiving Federal, State, or Local Institutional or Other Sources of Need or Merit Grant Aid: AY 2009 – AY 2013



Percent of students receiving aid at the University of Illinois at Springfield is below its peer median.

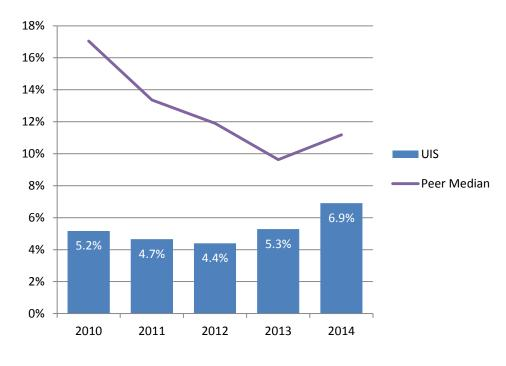
## Percent Undergraduate Students Receiving Pell Grants AY 2009 – AY 2013



University of Illinois at Springfield has a higher percent of Pell grant recipients than its peer median.

## Percent Full-Time Undergraduates Awarded Any Need-Based Scholarship/Grant Aid Where Need Was Fully Met: AY 2010 – AY 2014

(excludes PLUS loans, unsubsidized, and private alternative loans)

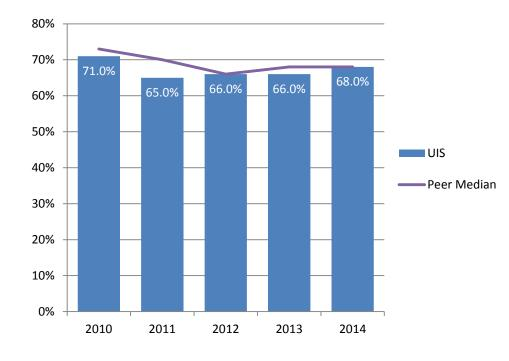


Compared to its peer median, a lower percentage of need-based aid recipients at the University of Illinois at Springfield have their need fully met.

Note: Excludes Iona College, Lake Superior State University, and Marist College due to lack of available data.

## Percent Need Met of Full-Time Undergraduates Awarded Any Need-Based Aid AY 2010 – AY 2014

(excludes any aid awarded in excess of need as well as any that were awarded to replace EFC: PLUS, unsubsidized and private alternative loans)

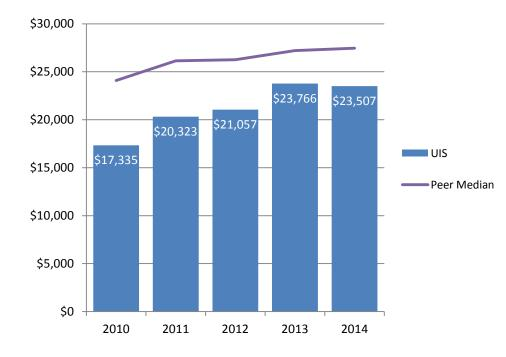


University of Illinois at Springfield students who receive need-based aid have a comparable percentage of financial need met as their peer median.

Note: Excludes Auburn University at Montgomery, Iona College, Lake Superior State University, and Marist College due to lack of available data.

#### Average Per Undergraduate-Borrower Cumulative Principal Borrowed AY 2010 – AY 2014

(excludes any aid awarded in excess of need as well as any that were awarded to replace EFC: PLUS, unsubsidized and private alternative loans)

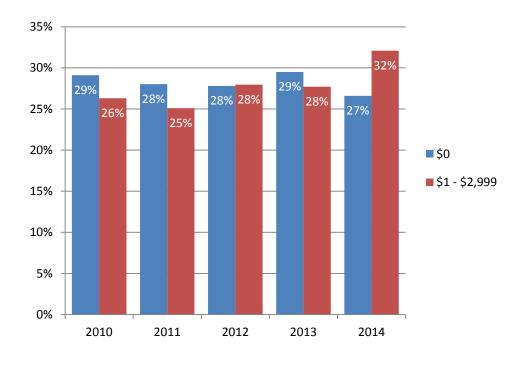


Compared to the peer median, the average debt of University of Illinois at Springfield students is lower.

Note: Excludes Auburn University at Montgomery, Iona College, Lake Superior State University, Trinity University, and University of South Dakota due to lack of available data.

## Percent Full-Time Undergraduates Paying Less than \$3,000 Per Semester Fall 2010 – Fall 2014

(Includes all forms of financial aid and tuition waivers. Excludes loans and employment)



More than one-half of undergraduates at the University of Illinois at Springfield pay less than \$3,000 per semester for tuition.

### **Tuition and Financial Aid: Goals**

- Campus goal
- Campus goal

#### **Action Items**

- Campus action item
- \*Campus action item

time-frame (1-2 year)

time-frame (3-5 year)

## **Questions?**



# University of Illinois at Springfield

### **Analysis of Dashboard Indicators**

TUITION AND FEES AND FINANCIAL AID UPDATES

PRESENTED BY:
CHANCELLOR SUSAN J. KOCH
JANUARY 21, 2016

#### **Areas Meeting or Exceeding Expectations**

- UIS is attracting an economically diverse student body
- Average debt of UIS students is lower than students at its peer institutions
- UIS financial assistance has kept pace with increased educational costs
- UIS has increased scholarship awards

#### Accomplishments

- UIS continues to increase the enrollment of students from under-represented groups many of whom are first generation and economically disadvantaged
- Strategic packaging of financial aid continues to enhance affordability and accessibility
- UIS tuition remains highly competitive compared to private university peers
- UIS has increased the number of employment opportunities available through a new on-campus student employment program
- UIS has implemented a student financial literacy training program

  Page 16/21

#### **Areas Needing Improvement**

- Staffing in the Office of Financial Assistance
- Student financial literacy
- Need-based scholarships

# Strategy to improve Staffing in the Office of Financial Assistance

- Actions:
  - Hire replacement staff position
  - Add one new staff position

## Strategy to improve Student Financial Literacy

#### • Action:

 Continue new program of Financial Literacy Workshops for students and parents

# Strategy to improve Need-based Scholarships

#### Actions:

- Continue strategically awarding needbased financial aid
- Increasing scholarships remains a top priority of the Development Office

#### Areas we are watching

- Tuition and fees compared to other public universities in Illinois and peer private institutions
- Student debt and fees compared to other public universities in Illinois
- Student employment