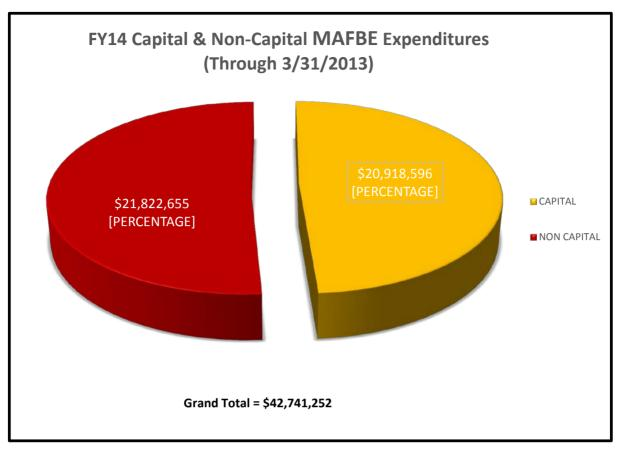
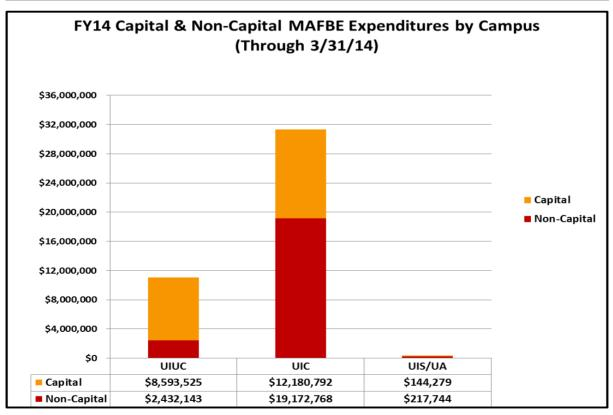
Board Meeting May 14, 2014

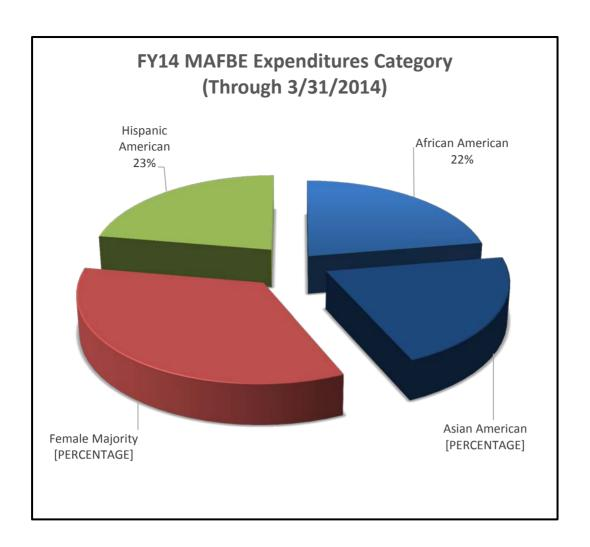
MAFBE Report to the Board of Trustees

University of Illinois

Attached is a report that responds to the Board of Trustees' request for periodic information on MAFBE expenditures. The report lists expenditures by MAFBE vendor for the period of July 1, 2013 through March 31, 2014. The data are summarized in the first chart for capital and non-capital MAFBE expenditures in total, by campus and by category. The second chart lists total expenditures for the reporting period by MAFBE vendor.







MECCOR INDUSTRIES LTD ASIAN AMERICAN MALE 824,865 1,986,905 603,115 APEX HEALTHCARE INC ASIAN AMERICAN MALE 509,438 551,283 1,352,265	3,414,885 2,412,986
APEX HEALTHCARE INC ASIAN AMERICAN MALE 509,438 551,283 1,352,265	2,412,986
LCM ARCHITECTS LLC DISABLED/SHELTERED/REHABILITATION 1,213,054 360,196 522,370	2,095,620
J-MAC ASSOCIATES LTD FEMALE MAJORITY 838,312 622,833 516,242	1,977,387
OTIS CONSTRUCTION COMPANY AFRICAN MALE 524,521 874,425 311,396	1,710,342
UJAMAA CONSTRUCTION AFRICAN MALE 531,178 1,021,282 -	1,552,460
OLD VETERAN CONSTRUCTION INC HISPANIC AMERICAN MALE 776,900 525,949 126,239 REFLECTION WINDOW COMPANY LLC HISPANIC AMERICAN MALE 1.001.070 153.068 189.194	1,429,088
7	1,343,332
Q C ENTERPRISE INC FEMALE MAJORITY 303,922 460,178 522,246 PRECISION BUILDERS & ASSOCIATE FEMALE MAJORITY 738,875 63,781 225,692	1,286,347 1,028,349
SMART ELEVATORS CO FEMALE MAJORITY 475,364 - 417,859	893,223
J S R ENTERPRISES INC AFRICAN-AMERICAN FEMALE 643,982 72,779 77,253	794,014
CENTRAL ILLINOIS HSS INC FEMALE MAJORITY 270,758 170,838 314,571	756,167
MATRIX INTEGRATION LLC FEMALE MAJORITY 139,472 434,234 164,205	737,911
HUNTER DRYWALL & TAPING INC HISPANIC AMERICAN MALE 302,499 140,755 243,023	686,278
MARKET CONTRACTING SERVICES IN HISPANIC AMERICAN MALE 355,650 29,379 205,965	590,994
NATIONAL HVAC INC DBA AFRICAN-AMERICAN MALE 509,530 44,425 36,616	590,571
SACHI CONSTRUCTION INC ASIAN AMERICAN MALE 402,272 84,518 85,493	572,282
ALTUSWORKS INC FEMALE MAJORITY 46,315 218,600 266,122	531,037
AMERICAN SURVEYING & ENGINEERI HISPANIC AMERICAN MALE 253,461 77,633 197,247	528,341
DEKAYO CORPORATION HISPANIC AMERICAN MALE 527,040	527,040
PREMIER STAFFING SOURCE INC AFRICAN-AMERICAN FEMALE 140,328 167,991 211,733	520,052
AMERICAN DEMOLITION CORP HISPANIC AMERICAN MALE 430,222 59,772 -	489,994
MZI BUILDING & SVCS INC HISPANIC AMERICAN MALE 224,903 262,028 -	486,932
UNIVERSAL INSULATION INC HISPANIC AMERICAN MALE 142,890 229,076 110,728	482,693
ROBERT L MILLER & ASSOCIATES I AFRICAN-AMERICAN MALE 316,378 62,212 76,931	455,521
MIDWAY CONTRACTING GROUP LLC HISPANIC AMERICAN MALE 118,295 33,299 287,739	439,333
ON THE JOB CONSULTING INC FEMALE MAJORITY - 272,926 158,310	431,236
MOODY NOLAN LTD INC AFRICAN-AMERICAN MALE 121,043 109,631 176,076	406,749
STUDIO V DESIGN ASIAN AMERICAN FEMALE - 208,740 174,035	382,775
AIR HANDLING PRODUCTS INC FEMALE MAJORITY 263,180 71,984 40,812	375,975
SUPERIOR FLOOR COVERING INC FEMALE MAJORITY 73,847 140,574 130,894	345,316
DAVID MASON & ASSOCIATES OF IL AFRICAN-AMERICAN MALE 81,960 260,000 -	341,960
EVERGREEN SUPPLY CO INC FEMALE MAJORITY 248,936 67,304 17,028	333,267
ENVIRONMENTAL SYSTEMS DESIGN I ASIAN AMERICAN MALE 88,751 133,833 82,252	304,837
HYDE PARK ENV SERVICE INC AFRICAN-AMERICAN MALE 117,597 99,248 86,574	303,419
BAILEY EDWARD DESIGN INC FEMALE MAJORITY 67,359 62,765 164,487 MONTERREY SECURITY CONSULTANTS HISPANIC AMERICAN MALE 77,851 119,778 96,653	294,611
MONTERREY SECURITY CONSULTANTS HISPANIC AMERICAN MALE 77,851 119,778 96,653 GORDON ELECTRIC SUPPLY INC FEMALE MAJORITY 222,839 48,367 12,493	294,282 283,700
JP EXCAVATING & TRUCKING INC AFRICAN-AMERICAN FEMALE 111,537 - 149,337	260,874
MILLENNIUM ENGINEERING & SALES HISPANIC AMERICAN MALE 260,172	260,172
RAE PRODUCTS & CHEMICALS CORP FEMALE MAJORITY 187,106 44,244 16,200	247,550
TILTON,KELLY & BELL LLC FEMALE MAJORITY 139,189 80,101 24,836	244,126
GREAT LAKES METALS CORP FEMALE MAJORITY - 239,400	239,400
EKLA CORPORATION ASIAN AMERICAN FEMALE 85,329 31,662 106,396	223,387
ANDERSON LOCK CO FEMALE MAJORITY 43,577 87,656 87,318	218,552
MARTINEZ FROGS INC HISPANIC AMERICAN MALE - 185,400 17,800	203,200
BROWN & MOMEN INC AFRICAN-AMERICAN MALE - 193,364 5,622	198,986
PRECISION FLOOR & TILE INC FEMALE MAJORITY 130,977 45,984 -	176,961
SPEEDY GONZALEZ LANDSCAPING IN HISPANIC AMERICAN MALE 176,314	176,314
PEDIATRIC INTERACTIONS INC FEMALE MAJORITY 38,114 68,785 60,252	167,150
ELETE CONSTRUCTION AND ENVIRON AFRICAN-AMERICAN MALE 39,130 63,855 59,728	162,713
CONTINENTAL PAINTING & DECOR AFRICAN-AMERICAN MALE - 122,252 39,304	161,556
RADA ARCHITECTS LTD FEMALE MAJORITY 49,500 71,387 40,290	161,177
HELM ELECTRICAL SERVICES INC FEMALE MAJORITY 911 75,600 80,100	156,611
TRC WORLDWIDE ENGINEERING INC ASIAN AMERICAN MALE 49,743 49,961 50,195	149,898
PRIMERA ENGINEERS LTD HISPANIC AMERICAN MALE - 32,450 112,451	144,901
PROFESSIONAL DYNAMIC NETWORK I AFRICAN-AMERICAN MALE 30,919 36,486 77,217	144,622
TRI-STAR SUPPLY INC AFRICAN-AMERICAN MALE 55,197 66,225 22,499	143,921
STR PARTNERS LLC ASIAN AMERICAN MALE 48,542 48,303 43,396	140,241
HYGIENEERING INC FEMALE MAJORITY 18,555 18,203 99,640	136,398
NESTBUILDERS INC HISPANIC AMERICAN MALE 83,030 27,995 22,669	133,694
LIMERED STUDIO FEMALE MAJORITY 13,565 67,400 52,380	133,345

VENDOR NAME	Minority Category	FY14 Q1 (Through 9/30/2013)	FY14 Q2 (Through 12/31/2013)	FY14 Q3 (Through 3/31/2014)	FY14 YTD (Through 3/31/2014)
LIVEWIRE ELECTRICAL SYSTEMS IN	AFRICAN-AMERICAN MALE	13,588	12,000	105,500	131,088
CREA CONSTRUCTION INC	AFRICAN-AMERICAN FEMALE	130,797	-	-	130,797
PROGRESSIVE INDUSTRIES INC	FEMALE MAJORITY	79,426	•		128,442
CONSTRUCTION COST SYSTEMS INC	ASIAN AMERICAN MALE	68,143	58,182		126,324
A VET COMMUNICATIONS INC	HISPANIC AMERICAN MALE	73,060			125,656
VALOR TECHNOLOGIES INC	HISPANIC AMERICAN MALE	-	122,062		122,062
VIXEN CONSTRUCTION INC	FEMALE MAJORITY	32,048			121,285
THE THRESHOLDS	DISABLED/SHELTERED/REHABILITATION	-	63,440		118,984
PAGODA ELECTRIC	AFRICAN-AMERICAN MALE	14,454	33,179		115,322
ANDERSON & SHAH ROOFING INC	ASIAN AMERICAN MALE	21,312		32,996	113,295
CENTRAL STATES MFG & SALES COR	FEMALE MAJORITY	107,664		10 517	107,664
PRO ELECTRONICS CMMCTNS INC	FEMALE MAJORITY	86,083	3,979		106,579
DUMEX CONSTRUCTION CO. MAYWOOD INDUSTRIES INC	HISPANIC AMERICAN MALE FEMALE MAJORITY	75,116 89,850	12,037	•	103,335 94,950
PHOENIX BUSINESS SOLUTIONS LLC	FEMALE MAJORITY FEMALE MAJORITY	69,630	21,355	5,100 71,132	92,487
CONSTRUCTION CONTRACTING SERV.	AFRICAN-AMERICAN MALE	- 85,414		71,132	85,414
CHRISTY WEBBER AND COMPANY	FEMALE MAJORITY	10,209	71,608	_	81,816
PRODUCTION DISTRIBUTION CO	AFRICAN-AMERICAN MALE	19,357			78,592
BELLA BAGNO INC	FEMALE MAJORITY	35,772		•	78,332 78,414
NOVAMED INC	ASIAN AMERICAN MALE	27,516	·	•	77,726
HEALTH EDUCATION & RESEARCH AS	FEMALE MAJORITY	27,510	4,359		76,187
THE ARCHITECTS ENTERPRISE LTD	AFRICAN-AMERICAN MALE	24,375		•	75,482
SCALE CONSTRUCTION INC	HISPANIC AMERICAN FEMALE	_ 1,575	52,575		74,432
THORNTON RAVE CONSTRUCTION LLC	AFRICAN-AMERICAN MALE	71,205	-	-	71,205
TAC CONSTRUCTION CO	FEMALE MAJORITY	41,526	-	26,270	67,796
CAROL NAUGHTON & ASSOCIATES	FEMALE MAJORITY	9,054		•	65,846
COOK FASSER ASSOC INC	FEMALE MAJORITY	62,218	•	•	64,436
CHICAGO XTERIORS, INC.	HISPANIC AMERICAN FEMALE	7,500			63,683
KAYHAN INTERNATIONAL LIMITED	FEMALE MAJORITY	-	63,044		63,044
AMAZING EDIBLES LTD	HISPANIC AMERICAN FEMALE	34,048	23,757	4,152	61,957
LOTHAN VAN HOOK DESTEFANO	FEMALE MAJORITY	58,865	-	-	58,865
DEVELOPMENTAL SERVICES CENTER	DISABLED/SHELTERED/REHABILITATION	31,524	26,091	-	57,615
BAUER LATOZA STUDIO	FEMALE MAJORITY	11,943	25,699	19,566	57,208
JORDAN MEDICAL CONSULTANTS LLC	FEMALE MAJORITY	15,550	33,665	7,000	56,215
CONSTRUCTION COST SYS INC	ASIAN AMERICAN MALE	-	-	55,651	55,651
ENVIRONMENTAL DESIGN INTNL INC	AFRICAN-AMERICAN FEMALE	7,155	28,313	20,060	55,528
CYLA DESIGN ASSOCIATES INC	FEMALE MAJORITY	41,096	13,680	-	54,776
KOI COMPUTERS INC	ASIAN AMERICAN FEMALE	6,279	-	48,300	54,579
SONOMA UNDERGROUND SERVICES IN	ASIAN AMERICAN MALE	-	42,984	11,325	54,309
PUGH, JONES & JOHNSON, P.C.	AFRICAN-AMERICAN MALE	26,434	22,803	· ·	53,999
LESTER AND ROSALIE ANIXTER CTR	DISABLED/SHELTERED/REHABILITATION	17,091			53,479
TERRA ENGINEERING LTD	FEMALE MAJORITY	14,634			52,379
DYNAMIX ENGINEERING LTD	AFRICAN-AMERICAN MALE	42,525			51,638
RESOURCE ONE OF ILLINOIS,	FEMALE MAJORITY	15,622			50,841
ELECTRICAL CONTRACTORS INC	FEMALE MAJORITY	8,526			50,548
ADAMS LARRY	AFRICAN-AMERICAN MALE	30,689			50,051
THE ALARIS GROUP	FEMALE MAJORITY	10,810			49,815
RJS CONSTRUCTORS INC	FEMALE MAJORITY	27,140			49,550
GLOBAL WATER TECHNOLOGY INC AFFORDABLE COMFORT CONSTRUCTIO	HISPANIC AMERICAN FEMALE AFRICAN-AMERICAN MALE	14,288 42,755			48,843 45,000
GARRIGAN CONSTRUCTION INC	FEMALE MAJORITY	44,100		-	44,100
A-PRO EXECS, LLC	AFRICAN-AMERICAN FEMALE	44,100	- 1,452	41,719	43,171
UNDERLAND ARCHITECTURAL SYSTEM	FEMALE MAJORITY		31,647		43,071
PHD SERVICES, LLC	FEMALE MAJORITY	2,820			42,312
BROOK ARCHITECTURE INC	AFRICAN-AMERICAN FEMALE	26,033			41,180
GO PROMOTIONS INC	FEMALE MAJORITY	7,050			41,028
NORTHPONITE RESOURCES INC	DISABLED/SHELTERED/REHABILITATION	1,140	·		40,952
WATTS COPY SYSTEMS	FEMALE MAJORITY	17,002			39,629
COOMBE BLOXDORF P C	FEMALE MAJORITY	761		38,118	38,880
NORRIS MARSHA L	FEMALE MAJORITY	8,026			38,827
THINK & ASSOCIATES, INC	FEMALE MAJORITY	13,900			38,700
JEM DEVELOPMENT INC	FEMALE MAJORITY	-	7,110		38,550
KBI CUSTOM CASE INC	FEMALE MAJORITY	-	316		37,837

VENDOR NAME	Minority Category	FY14 Q1 (Through 9/30/2013)	FY14 Q2 (Through 12/31/2013)	FY14 Q3 (Through 3/31/2014)	FY14 YTD (Through 3/31/2014)
BRIDGEWAY INC	DISABLED/SHELTERED/REHABILITATION	-	-	37,796	37,796
M & G GRAPHICS INC	FEMALE MAJORITY	11,518	15,074	10,788	37,380
OCCUPATIONAL TRAINING & SUPPLY	FEMALE MAJORITY	19,924	11,109	6,202	37,236
DAS CONSULTING SERVICES LLC	ASIAN AMERICAN FEMALE	1,942	35,206		37,148
ENBEE PAINTING & DECORATING IN	FEMALE MAJORITY	-	-	36,043	36,043
BCE, INC.	ASIAN AMERICAN MALE	21,285	14,190		35,475
ROYAL CRANE SERVICE INC	HISPANIC AMERICAN MALE	9,890	22,869	2,541	35,300
ROY KEITH ELECTRIC COMPANY	FEMALE MAJORITY	- 44.025	16,999	16,604	33,603
PACE SYSTEMS INC	ASIAN AMERICAN MALE	11,925	10,724	10,902	33,550
MJB DEOCRATING INC INTER-CITY SUPPLY CO INC	FEMALE MAJORITY AFRICAN-AMERICAN FEMALE	33,220 5,737	- 16,252	11,134	33,220 33,123
FICEK ELICTRIC & COMMUNICATION	FEMALE MAJORITY	10,246	14,571	7,038	31,855
EVERY BLOOMIN IND SUP INC	FEMALE MAJORITY	10,240	16,524	14,918	31,442
HJKESSLER ASSOCIATES INC	FEMALE MAJORITY	1,422	28,664	14,516	30,086
LESTER & ROSALIE ANIXTER CTR	DISABLED/SHELTERED/REHABILITATION	-,	-	28,889	28,889
SHEN MILSOM & WILKE LLC	ASIAN AMERICAN MALE	22,200	-	5,890	28,090
COTTER CONSULTING INC	FEMALE MAJORITY	3,274	3,260	•	27,054
STUDIO BLUE INC	FEMALE MAJORITY	18,010	7,070	1,657	26,737
SOLIS CONSTRUCTION INC	HISPANIC AMERICAN MALE	-	13,460	12,592	26,052
KAITLIN A MEIXNER	FEMALE MAJORITY	-	-	25,000	25,000
NAYYAR & NAYYAR INTL INC	ASIAN AMERICAN MALE	-	-	25,000	25,000
GOLDSTAR COMMUNICATIONS	AFRICAN-AMERICAN FEMALE	-	14,620	10,200	24,820
IMAGEVISION.NET INC	ASIAN AMERICAN MALE	-	23,400	-	23,400
FACILITY & GROUNDS MAINTENANCE	AFRICAN-AMERICAN MALE	-	22,048	-	22,048
ARDMORE ASSOCIATES LLC	AFRICAN-AMERICAN FEMALE	-	-	21,089	21,089
THE BLACKSTONE GROUP INC	ASIAN AMERICAN MALE	-	10,000	•	20,000
SITE DESIGN GROUP LTD	ASIAN AMERICAN MALE	-	15,750		19,810
SUNRISE HITEK GROUP LLC	ASIAN AMERICAN MALE	346	18,781		19,605
BATES MANAGEMENT GROUP INC	AFRICAN-AMERICAN FEMALE	12,686	-	6,906	19,592
PROBE CONSULTING SERVICES INC	ASIAN AMERICAN MALE	17,790	17.500	-	17,790
QUERCUS CONSULTING, INC	FEMALE MAJORITY	-	17,500	4.520	17,500
MAESTROS VENTURES LLC GREENE AND LETTS	HISPANIC AMERICAN MALE AFRICAN-AMERICAN MALE	11,946	12,780 2,407	4,520 2,000	17,300 16,352
HUGH LIGHTING DESIGN LLC	ASIAN AMERICAN MALE	9,401	1,373	4,578	15,352
RUBINOS & MESIA ENGINEERS INC	ASIAN AMERICAN MALE	5,401	8,500	6,000	14,500
ADVANTAGE MARKETING GROUP	FEMALE MAJORITY	3,282	868	9,836	13,986
COURTESY FORD LINCOLN MERCURY	AFRICAN-AMERICAN MALE	13,800	-	-	13,800
ANAGNOS DOOR CO INC	FEMALE MAJORITY	12,087	1,280	420	13,787
KATHLEEN ODONNELL PC	FEMALE MAJORITY	-	9,040	4,520	13,560
DELTA ENGINEERING GROUP LLC	ASIAN AMERICAN MALE	13,200	-	-	13,200
PENN SERVICES LLC	AFRICAN-AMERICAN MALE	12,992	-	-	12,992
BIONOMICS INC	FEMALE MAJORITY	-	6,267	6,639	12,906
MILHOUSE ENGINEERING & CONSTRU	AFRICAN-AMERICAN MALE	5,376	7,500	-	12,876
DURANGO PAINTING INC	HISPANIC AMERICAN MALE	2,510	9,112	1,188	12,810
TRI INDUSTRIES NFP	DISABLED/SHELTERED/REHABILITATION	9,460	3,204	-	12,664
TERRY GUEN DESIGN ASSOCIATES I	ASIAN AMERICAN MALE	12,572	-	-	12,572
DEN CONSTRUCTION MANAGEMENT LL	HISPANIC AMERICAN MALE	-	-	12,543	12,543
LEE-PERFECT TRANSCRIPTION CORP	FEMALE MAJORITY	2,967	5,633	3,666	12,266
RHL INSULATION & FIRESTOPPING	FEMALE MAJORITY	9,486	2,650		12,136
EXTRA CLEAN INC	HISPANIC AMERICAN FEMALE	4,860	7,150		12,010
NES INCORPORATED CATT LYON DESIGN INC	HISPANIC AMERICAN MALE FEMALE MAJORITY	10.450	11,815 550		11,815
MCDONOUGH-WHITLOW P C	FEMALE MAJORITY	10,450 8,792	2,132		11,000 10,924
B & A ENGINEERS LTD	ASIAN AMERICAN MALE	600	10,080		10,680
SMITH & SMITH ASSOCIATES INC	AFRICAN-AMERICAN MALE	-	-	10,575	10,575
POINTE INDUSTRIES LLC	FEMALE MAJORITY	3,978	2,780	3,677	10,435
RESTORATION SUPPLY INC	HISPANIC AMERICAN MALE	10,045	-	-	10,045
R D MCMILLEN ENTERPRISES INC	DISABLED/SHELTERED/REHABILITATION	2,067	3,816	4,130	10,012
SILK SCREEN EXPRESS INC	FEMALE MAJORITY	4,925	4,073		9,963
HI-TEK ENVIRONMENTAL INC	ASIAN AMERICAN MALE	1,459	5,359		9,204
RACE & ASSOCIATES LTD	FEMALE MAJORITY	3,350	-	5,650	9,000
MCKISSACK & MCKISSACK MIDWEST	AFRICAN-AMERICAN FEMALE	8,877	-	-	8,877
DATA MEDIA PRODUCTS INC	FEMALE MAJORITY	2,556	975	5,221	8,752

VENDOR NAME	Minority Category	FY14 Q1 (Through 9/30/2013)	FY14 Q2 (Through 12/31/2013)	FY14 Q3 (Through 3/31/2014)	FY14 YTD (Through 3/31/2014)
NOVAREST INC	FEMALE MAJORITY	8,734	-	-	8,734
BOZOIAN GROUP ARCHITECTS LLC	FEMALE MAJORITY	3,591	4,788	-	8,379
RELIABLE ENVIRONMENTAL SOLUTIO	FEMALE MAJORITY	1,180	2,655	4,302	8,137
INTEGRATED LIGHTING TECHNOLOGI	AFRICAN-AMERICAN MALE	-	7,790	-	7,790
MILLENNIA PROFESSIONAL SERVICE	HISPANIC AMERICAN MALE	-	-	7,605	7,605
MASSIE MASSIE & ASSOCIATES INC	FEMALE MAJORITY	4,000	1,609	1,609	7,218
PERFORMANCE MECHANICAL CONTRAC DUSABLE INC	FEMALE MAJORITY ASIAN AMERICAN MALE	4,600	7,204	2,300	7,204 6,900
YAGLA ENGINEERING SERVICES INC	FEMALE MAJORITY	6,765	-	2,300	6,765
CALUMET DECORATING SERVICES INC	FEMALE MAJORITY	0,703	_	6,750	6,750
C J DISTRIBUTION INC	FEMALE MAJORITY	350	5,108	1,213	6,672
CARNOW CONIBEAR & ASSOCIATES	FEMALE MAJORITY	6,500	-	-	6,500
ACCURATE BIOMETRICS INC	FEMALE MAJORITY	1,612	3,961	910	6,483
HABILITATIVE SYSTEMS INC	DISABLED/SHELTERED/REHABILITATION	-	6,400	-	6,400
DBH & ASSOCIATES ARCHITECTS IN	AFRICAN-AMERICAN MALE	-	-	5,634	5,634
BOILER INSPECTION SERVICES CO	ASIAN AMERICAN MALE	-	-	5,360	5,360
SEICO INC	DISABLED/SHELTERED/REHABILITATION	-	-	5,117	5,117
RICHARDS GRAPHIC COMMUNICATION	FEMALE MAJORITY	3,368	575	1,007	4,951
KOWALENKO CONSULTING GROUP INC	FEMALE MAJORITY	-	-	4,900	4,900
THE HOPE SCHOOL	DISABLED/SHELTERED/REHABILITATION	-	-	4,800	4,800
WE'RE CLEANING INC	AFRICAN-AMERICAN FEMALE	-	-	4,758	4,758
MACON RESOURCES INC	DISABLED/SHELTERED/REHABILITATION	2,000	-	2,529	4,529
SOUTHWEST SPRING INC	FEMALE MAJORITY	1,087	1,196	2,152	4,434
BRAD'S TIRE INC	AFRICAN-AMERICAN MALE	-	-	4,431	4,431
PRAIRIE RESTORATIONS INC	FEMALE MAJORITY	-	4,172	-	4,172
BJ'S TRANSPORTATION INC	AFRICAN-AMERICAN FEMALE	3,690	-	215	3,905
GSG CONSULTANTS INC	HISPANIC AMERICAN MALE	3,730	-	-	3,730
MGPG EVENTS INC	AFRICAN-AMERICAN FEMALE	- 2.500	-	3,600	3,600
RTM & ASSOCIATES INC	ASIAN AMERICAN MALE	3,600	-	-	3,600
LOOP CAPITAL MARKETS LLC JRH ENTERPRISES INC	AFRICAN-AMERICAN MALE FEMALE MAJORITY	3,539	1 200	-	3,539
DUCT-KLEEN INC	HISPANIC AMERICAN MALE	2,048 3,420	1,388	-	3,435 3,420
LINCOLNLAND ARCHITECTURAL GRPH	FEMALE MAJORITY	3,420	_	3,415	3,415
CHICAGO COMMUNICATIONS LLC	FEMALE MAJORITY	_	_	3,297	3,297
EVERLIGHTS INC	FEMALE MAJORITY	_	-	3,141	3,141
FELLOWSHIP FLEET LLC	AFRICAN-AMERICAN MALE	2,886	192	-	3,078
LASER INNOVATIONS INC	DISABLED/SHELTERED/REHABILITATION	1,564	1,049	460	3,073
TERRA DEMOLITION	HISPANIC AMERICAN MALE	2,700	300	-	3,000
JGMA	HISPANIC AMERICAN MALE	-	-	2,926	2,926
DIRECTIONS UNLIMITED INC	FEMALE MAJORITY	1,158	1,681	-	2,839
HIGH RISE SECURITY SYSTEMS LLC	HISPANIC AMERICAN MALE	1,934	691	146	2,771
EQUIPMENT INTERNATIONAL LTD	FEMALE MAJORITY	462	567	1,533	2,561
BLANKENSHIP ELIZABETH	FEMALE MAJORITY	-	2,508	-	2,508
M CANNON ROOFING COMPANY LLC	AFRICAN-AMERICAN MALE	-	2,009	341	2,350
DIRECTIONS TRAINING CENTER	ASIAN AMERICAN FEMALE	-	-	2,300	2,300
MIND YOUR MANNERS	AFRICAN-AMERICAN FEMALE	-	2,250	-	2,250
YOUR PARTNER PROMOTIONS	FEMALE MAJORITY	2,242		-	2,242
HEALTHCARE CONSORTIUM OF ILLIN	DISABLED/SHELTERED/REHABILITATION	390	1,850	-	2,240
TETRA MEDICAL SUPPLY CORP	FEMALE MAJORITY	530	759	771	2,060
CTG INC OF ILLINOIS	ASIAN AMERICAN MALE	4.666	248	1,663	1,911
PRAIRIE ANALYTICAL SYSTEMS INC	FEMALE MAJORITY	1,666	- 070	-	1,666
MULTILINGUAL CONNECTIONS LLC	FEMALE MAJORITY	286	870	-	1,156
WORLD OF PROMOTIONS	FEMALE MAJORITY	964	1,099	-	1,099
SUNRISE TECHNOLOGY INC THE CHICAGO LIGHTHOUSE	HISPANIC AMERICAN MALE DISABLED/SHELTERED/REHABILITATION	864	216 97	930	1,080 1,027
ANNE KUSTNER LIGHTING DESIGN	FEMALE MAJORITY	_	-	1,000	1,000
CULTURE MEDIA & SUPPLIES INC	FEMALE MAJORITY	905	-	1,000	905
SEVILLE STAFFING LLC	FEMALE MAJORITY	896	-	- -	896
OLSON KRISTIN L	FEMALE MAJORITY	880	-	-	880
MBB ENTERPRISES OF CHICAGO INC	FEMALE MAJORITY	855	-	-	855
ILLINI SUPPLY INC	FEMALE MAJORITY	753	-	-	753
MARKEY'S VIDEO IMAGES LLC	FEMALE MAJORITY	-	-	744	744
SPARKLE PAINTING &	AFRICAN-AMERICAN MALE	-	-	620	620
				020	320

VENDOR NAME	Minority Category	FY14 Q1 (Through 9/30/2013)	FY14 Q2 (Through 12/31/2013)	FY14 Q3 (Through 3/31/2014)	FY14 YTD (Through 3/31/2014)
AFC INTERNATIONAL INC	FEMALE MAJORITY	-	-	573	573
THE NURSE AGENCY	FEMALE MAJORITY	-	-	549	549
BRIDGEWAY TRAINING SERVICES	DISABLED/SHELTERED/REHABILITATION	-	500	-	500
IMPACT INC	DISABLED/SHELTERED/REHABILITATION	-	500	-	500
RAJCAN CATHERINE A	FEMALE MAJORITY	160	-	322	482
ALTIMA TECHNOLOGIES INC	ASIAN AMERICAN FEMALE	480	-	-	480
LILS LOW CARB INC	FEMALE MAJORITY	330	104	-	434
HANSON INFORMATION SYSTEMS	FEMALE MAJORITY	180	180	60	420
BISHOP JILL KUSHNER	FEMALE MAJORITY	-	-	329	329
CHICAGO DROPCLOTH & TARPAULIN	FEMALE MAJORITY	-	-	294	294
AMERICA AMBULANCE SERVICE INC	FEMALE MAJORITY	-	-	250	250
EL VALOR CORPORATION	DISABLED/SHELTERED/REHABILITATION	-	250	-	250
LAND OF LINCOLN GOODWILL	DISABLED/SHELTERED/REHABILITATION	-	-	207	207
AMERICAN PRTG. HS FOR BLIND	DISABLED/SHELTERED/REHABILITATION	205	-	-	205
GOODWILL INDUSTRIES OF N ILL I	DISABLED/SHELTERED/REHABILITATION	-	41	45	86
DOCU-SHRED INC	FEMALE MAJORITY	75	-	-	75
EMS ENTERPRISES INC	DISABLED/SHELTERED/REHABILITATION	-	-	17	17
	TOTAL	17,281,934	13,671,791	11,787,526	42,741,251