FY 2011 Tuition



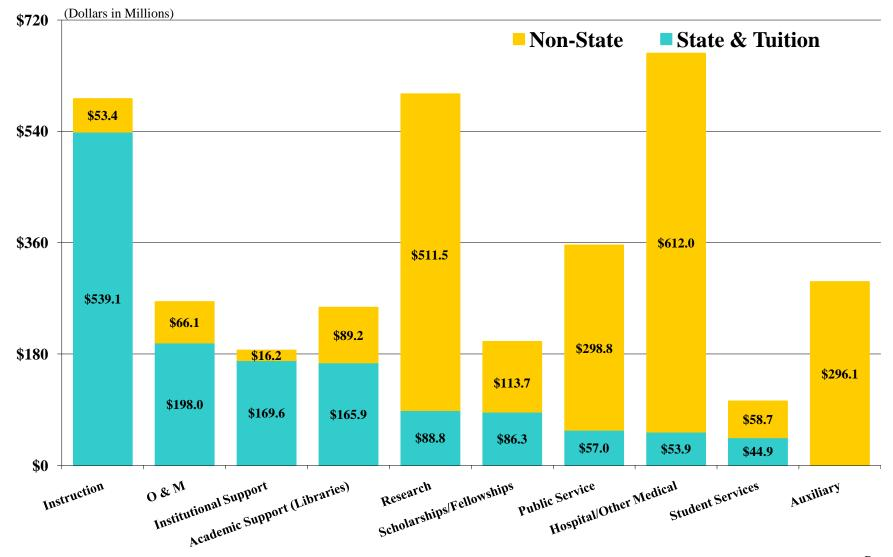
Prepared for Presentation to the Board of Trustees May 20, 2010

Guiding Principles for Tuition

In setting tuition rates, university academic leaders and Members of the Board of Trustees assess the need for:

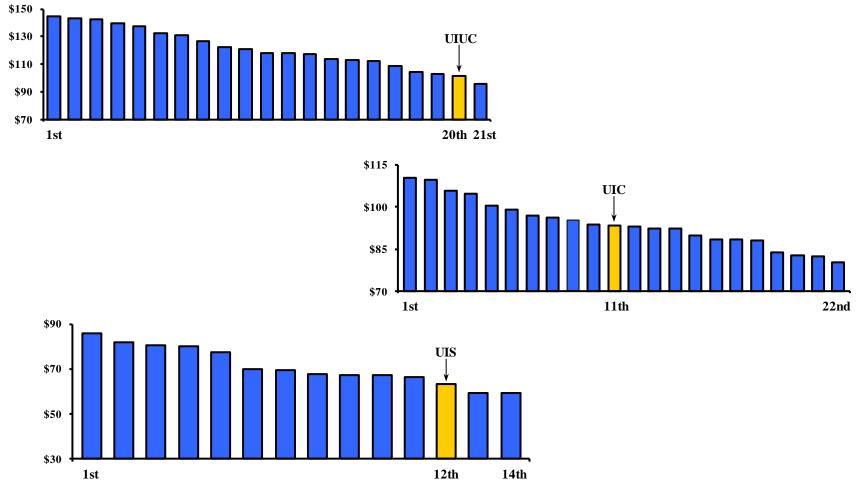
- Stabilization of resources
- Crucial investments in academic programs and student services
- Faculty competitiveness
- Adjustments for unavoidable cost increases

State & Tuition Pay for Instructional Function Expenditures by Function FY 2009

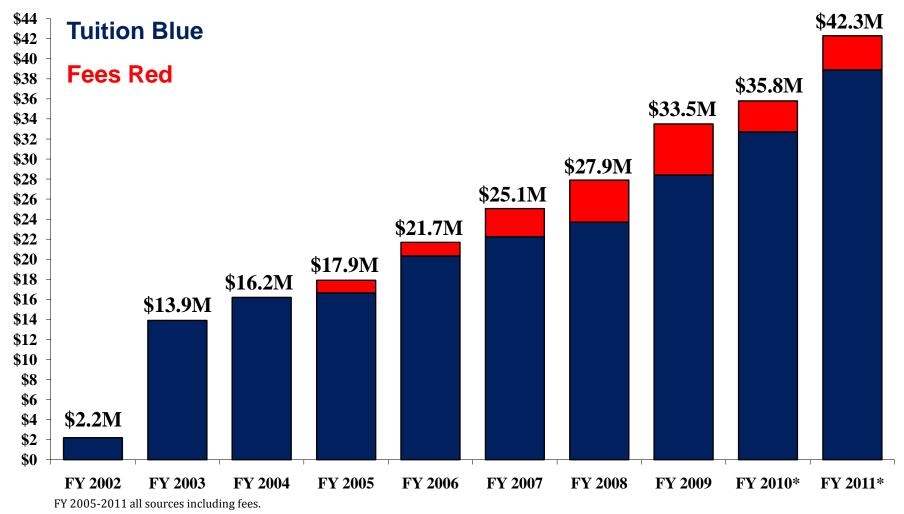


FY 2009 Faculty Salary Competitive Standing among IBHE Peers UIUC, UIC and UIS

(Dollars in Thousands)



University of Illinois Supplemental Financial Aid Expenditures FY 2000 - FY 2011



*FY 2010 Budgeted, FY 2011 Preliminary

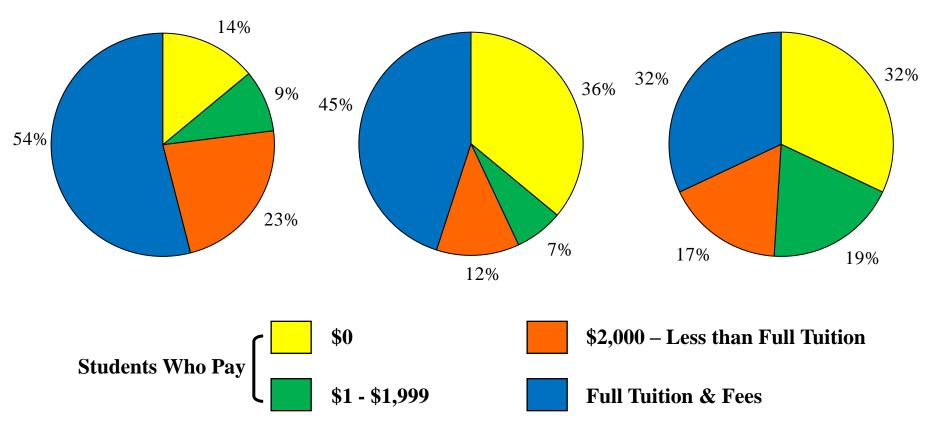
University of Illinois

Half the Full-time Undergraduate Students Pay Less than Sticker Price Fall 2008 – All Students

Urbana-Champaign

Chicago

Springfield



Based on Fall 2008 Full-time Undergraduates.

Per Semester Student Fee Increases

(As approved by BOT in Jan/March 2010)

	FY	Y 2010	Inc	rease	FY 2011		
UIUC	\$	1,588	\$	39	\$ 1,627		
UIC	\$	1,846	\$	19	\$ 1,865		
UIS	\$	1,069	\$	64	\$ 1,133		

*Includes refundable fees *Includes health insurance (March BOT)

Per Semester Tuition

New Incoming Illinois Resident Students with Four Year Guarantee 9.5% Increase

(equivalent to a 3.66% annual increase)

	Preliminary							
	FY 2010		Inc	rease	FY 2011			
UIUC	\$	4,742	\$	451	\$ 5,193			
UIC	\$	4,171	\$	396	\$ 4,567			
UIS ¹	\$	3,701	\$	353	\$ 4,054			

¹ per credit hour basis

Preliminary FY 2011 Guaranteed Tuition, Fees, Room & Board New Undergraduate Students (Illinois Residents)

Tuition Semester Rates for these students remains constant for 4 years

	UIUC			UIC			UIS		
			Dollar			Dollar			Dollar
	FY10	FY11	Change	FY10	FY11	Change	FY10	FY11	Change
Tuition	\$ 4,742	\$ 5,193	\$ 451	\$ 4,171	\$ 4,567	\$ 396	\$ 3,701	\$ 4,054	\$ 353
Fees	1,588	1,627	39	1,846	1,865	19	1,069	1,133	\$ 64
Subtotal	\$ 6,330	\$ 6,820	\$ 490	\$ 6,017	\$ 6,432	\$ 415	\$ 4,770	\$ 5,174	\$ 417
Room & Board	4,342	4,543	201	4,560	4,834	274	4,600	4,700	\$ 100
Total	\$10,672	\$11,363	\$ 691	\$10,577	\$11,266	\$ 689	\$ 9,370	\$ 9,874	\$ 517