

FY 2020 Budget Request

Prepared for presentation to the Board of Trustees

November 15, 2018





U of I SYSTEM BUDGET REQUEST CONTEXT

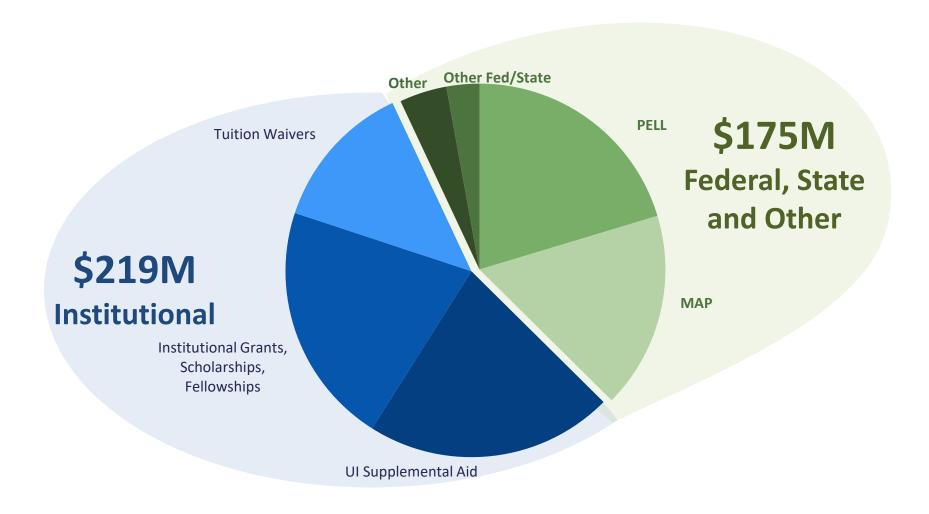
Four-Year **Undergraduate Tuition** Freeze (FY16-19)

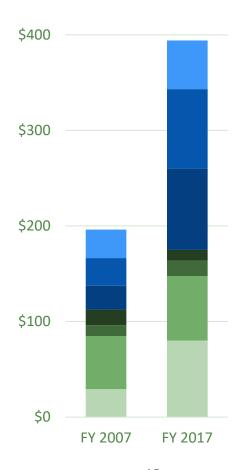
Enrolled 3,345 More Illinoisan Undergraduates (+8%)(FY14-18)

Increased Financial Aid by 162% in 10 years

Reduced **Administrative Costs**

UNDERGRADUATE FINANCIAL AID





FINANCIAL AID & SCHOLARSHIPS HELP LOWER COST FOR RESIDENTS

% Resident Undergrads who pay less than full tuition & fees

60%

70%

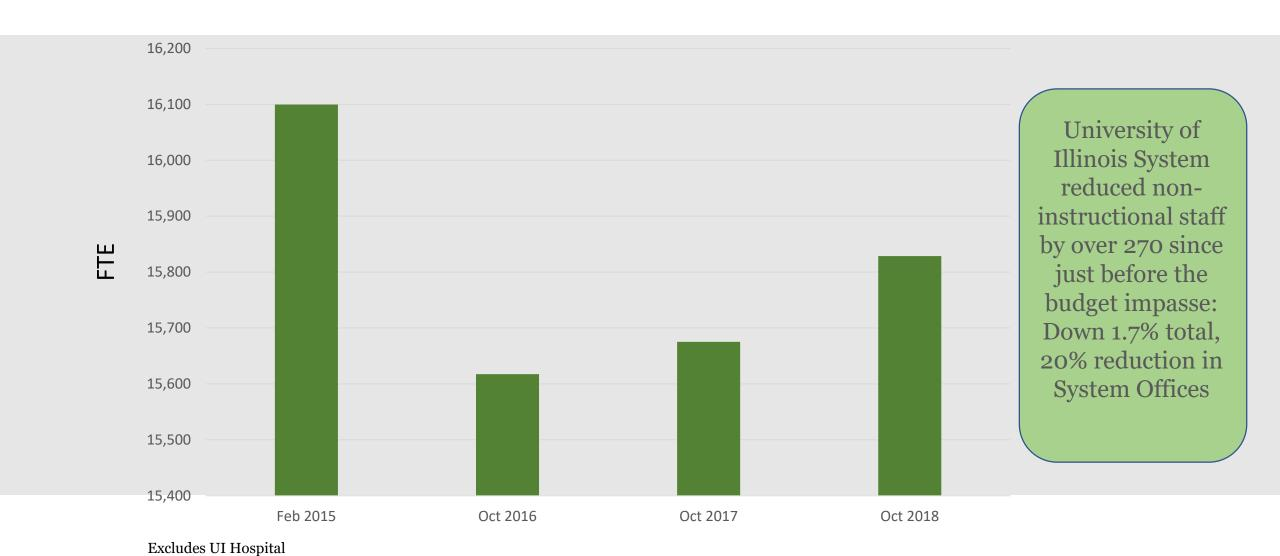
79%



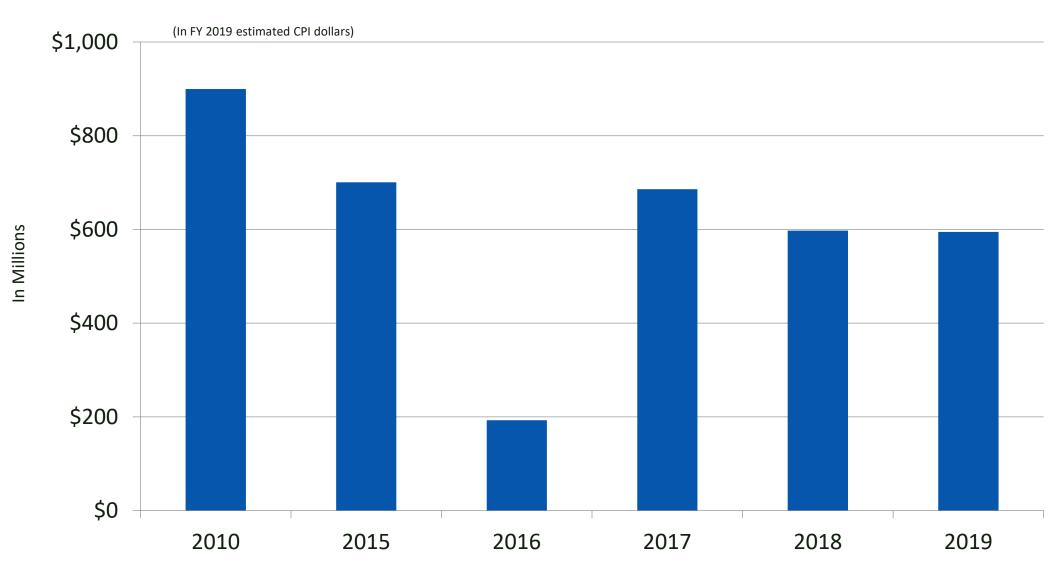




ADMININSTRATIVE EFFICIENCY: NON-INSTRUCTIONAL STAFFING TRENDS



STATE APPROPRIATIONS - U OF I SYSTEM



FY 2020 OPERATIONS REQUEST

FY 2019 state appropriation: \$594.6 M

FY 2020 incremental request: \$97.9 M

Total FY 2020 state operating appropriation request: \$692.5 M

Increase of 16.5% over FY 2019

FY 2020 OPERATIONS REQUEST

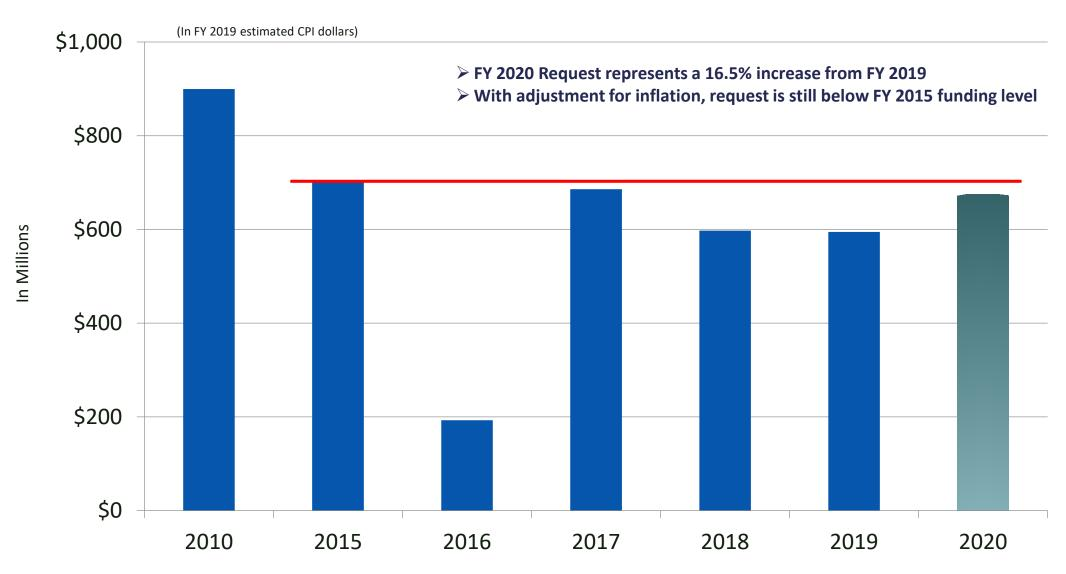






			(Dollars in	Thousands)					
	I.	Ensuring Competitive	eness						\$ 79,487.5
		A. Competitive Compe1. Salary Improve2. Compression, M		ı (CMER) - 3.0%	•	795.0 692.5	\$	59,487.5	
		•	olarship Program for Illinois	`	,		\$ \$	10,000.0 10,000.0	
•	II.	Infrastructure Mainte	enance						\$ 13,614.8
		A. 0 & M New AreasB. Facility Maintenance	e Support				\$	3,214.8 10,400.0	
	III.	Meet Inflationary and	Other Cost Increases						\$ 4,800.0
		A. Payroll Cost Increas 1. Medicare	ses		\$	800.0	\$	800.0	
		B. Information Techno	ology & Security Upgrades				\$	4,000.0	
		Total Request							\$ 97,902.3
		% of FY 2019 State	Funds and Tuition						5.2%
		% of FY 2019 State	Funds						16.5%

STATE APPROPRIATIONS - U OF I SYSTEM



Inflation for FY 2019 and FY 2020 are assumed at 2.5%.



FY 2020 CAPITAL REQUEST



REPAIR & RENOVATION

\$272.3 M



INNOVATION & **WORKFORCE DEVELOPMENT**

\$306.1 M



ACADEMIC LIBRARIES

\$144.0 M

Total state capital appropriation request: \$722.4M

FY 2020 CAPITAL REQUEST

(Dollars in Thousands)

		Urbana	Chicago	Springfield	Total
I.	Repair and Renovation				
	A. Repair and Renovation	\$152,594	\$112,348	\$7,381	\$272,323
II.	Innovation and Workforce Development				
	A Math (Statistics (Data Science Collaborative Eagility	42 200			12 200



A.	Math/Statistics/Data Science Collaborative Facility	43,200	43,200
	(Altgeld/Illini Hall renovation)		
B.	School of Art & Design Thinking and Learning Addition	64,860	64,860
C.	Computer Design Research and Learning Center	98,000	98,000
D.	Drug Discovery and Innovation Pavilion	100,000	100,000



II. Lib	orary Renovations & Upgrades				
A.	Campus Library Upgrades	54,050	55,000		109,050
B.	Library Learning Student Success Center			35,000	35,000
	Total Request	\$314,704	\$365,348	\$42,381	\$722,433

