Reported to the Board of Trustees January 15, 2015

# University of Illinois at Springfield

## **Dashboard Indicators**

TUITION AND FEES AND FINANCIAL AID UPDATES BY: UNIVERSITY OFFICE FOR PLANNING AND BUDGETING DECEMBER 10, 2014

> PRESENTED BY: CHANCELLOR SUSAN J. KOCH PageN121ARY 15, 2015

### **Peer Groups**

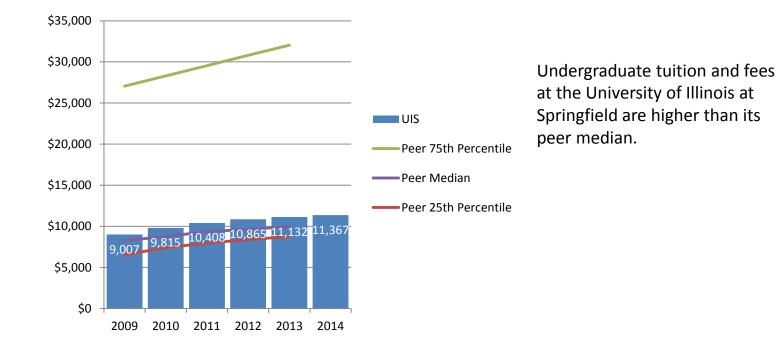
#### University of Illinois at Springfield

Auburn University-Montgomery (AL) Clark University\* (Worcester, MA) College of Charleston (SC) Georgia College and State University (Milledgeville, GA) Iona College\* (New Rochelle, NY) Lake Superior State University (Sault Ste. Marie, MI) Marist College\* (Poughkeepsie, NY) Northern Michigan University (Marquette, MI) Shippensburg University of Pennsylvania State University of New York at Brockport Trinity University (San Antonio, TX)\* Union College (Schenectady, NY)\* University of South Dakota University of Wisconsin-Green Bay

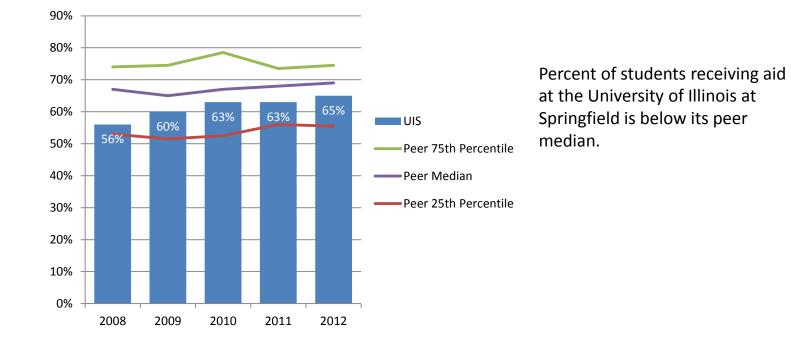
\* Private Institution

## **Tuition and Financial Aid**

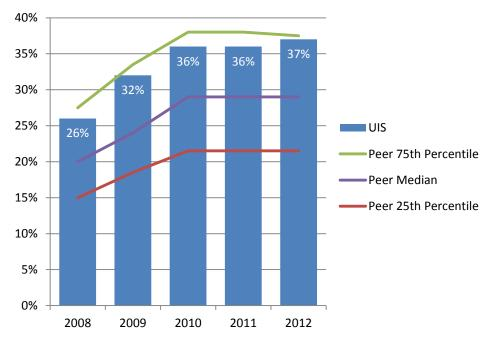
#### Undergraduate In-State Tuition and Fees Per Academic Year AY 2009 – AY 2014



#### <u>Percent</u> Undergraduate Students Receiving Federal, State, or Local Institutional or Other Sources of Need or Merit Grant Aid: AY 2008 – AY 2012



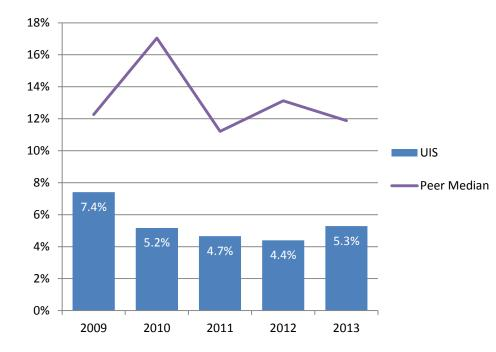
#### Percent Undergraduate Students Receiving Pell Grants AY 2008 – AY 2012



University of Illinois at Springfield has a higher percent of Pell grant recipients than its peer median.

#### Percent Full-Time Undergraduates Awarded Any Need-Based Scholarship/Grant Aid Where Need Was Fully Met: AY 2009 – AY 2013

(excludes PLUS loans, unsubsidized, and private alternative loans)

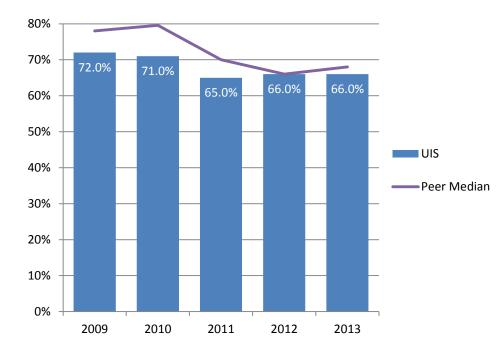


Compared to its peer median, a lower percentage of need-based aid recipients at the University of Illinois at Springfield have their need fully met.

Note: Excludes Auburn University at Montgomery, Iona College, and Marist College due to lack of available data.

#### Percent Need Met of Full-Time Undergraduates Awarded Any Need-Based Aid AY 2009 – AY 2013

(excludes any aid awarded in excess of need as well as any that were awarded to replace EFC: PLUS, unsubsidized and private alternative loans)

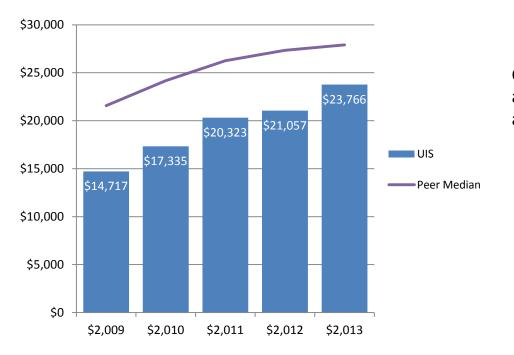


University of Illinois at Springfield students who receive need-based aid have a slightly lower percentage of financial need met as their peer median.

Note: Excludes Auburn University at Montgomery, Georgia College and State University, Iona College, and Marist College due to lack of available data.

#### Average Per Undergraduate-Borrower Cumulative Principal Borrowed AY 2009 – AY 2013

(excludes any aid awarded in excess of need as well as any that were awarded to replace EFC: PLUS, unsubsidized and private alternative loans)

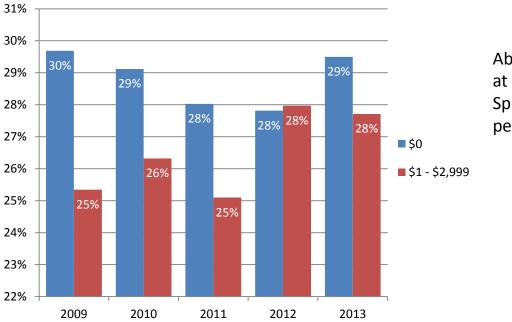


Compared to the peer median, the average debt of University of Illinois at Springfield students is lower.

Note: Excludes Auburn University at Montgomery, Iona College, Trinity University, and University of South Dakota due to lack of available data.

#### Percent Full-Time Undergraduates Paying Less than \$3,000 Per Semester Fall 2009 – Fall 2013

(Includes all forms of financial aid and tuition waivers. Excludes loans and employment)



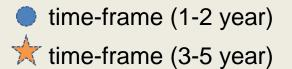
About one-half of undergraduates at the University of Illinois at Springfield pay less than \$3,000 per semester for tuition.

### **Tuition and Financial Aid: Goals**

- Campus goal
- Campus goal

### **Action Items**

Campus action item
Campus action item



Page 12/21

### **Questions**?

## University of Illinois at Springfield

### **Analysis of Dashboard Indicators**

**TUITION AND FEES AND FINANCIAL AID UPDATES** 

PRESENTED BY: CHANCELLOR SUSAN J. KOCH JANUARY 15, 2015

Page 14/21

#### **Areas Meeting or Exceeding Expectations**

- UIS is attracting an economically diverse student body
- Average debt of UIS students is lower than students at its peer institutions
- UIS financial assistance has kept pace with increased educational costs
- UIS has increased scholarship awards

### Accomplishments

- UIS continues to increase the enrollment of students from under-represented groups many of whom are first generation and economically disadvantaged
- Strategic packaging of financial aid continues to enhance affordability and accessibility
- UIS tuition remains highly competitive compared to private university peers
- UIS has implemented a new on-campus student employment program that provides additional employment opportunities

#### **Areas Needing Improvement**

- Staffing in the Office of Financial Assistance
- Student financial literacy
- Need-based scholarships

### Strategy to improve Staffing in the Office of Financial Assistance

- Action:
  - Add two staff positions

Strategy to improve Student Financial Literacy

- Action:
- Financial Literacy Workshops are being provided from orientation through graduation for students and parents

Strategy to improve Need-based Scholarships

- Actions:
  - Strategically award need-based financial aid
  - Increasing scholarships remains a top priority of the Development Office

#### Areas we are watching

- Tuition and fees compared to other public universities in Illinois and peer private institutions
- Student debt and fees compared to other public universities in Illinois
- Student employment