#### FINANCIAL REPORT

Prepared for presentation to the Board of Trustees July 13, 2017

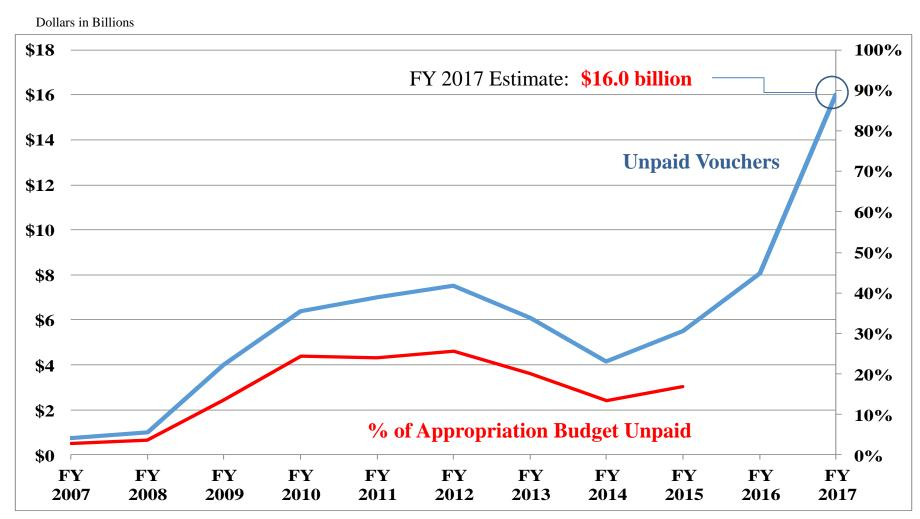
**UNIVERSITY OF ILLINOIS SYSTEM** 

### Since May BOT Meeting

- State legislature approves an FY 2018 budget providing a \$583 million appropriation for the System including the Prairie Research Institute and hospital
- An additional \$300 million appropriation was approved for FY 2017 bringing total appropriation to \$650 million
- Monetary Award Program appropriations were approved for both FY 2018 and FY 2017; no new capital projects; existing capital projects were re-appropriated
- State transfer to Medicaid Trust Fund approved for FY 2018; limited sharing of normal pension costs for certain employees
- State Comptroller ordered to accelerate managed care Medicaid payments
- Moody's Investor Service downgrades the University to an A1 rating from an Aa3 and downgrades the hospital to Baa3
- Standard & Poor's downgrades the University's rating to an A- on the heels of the State downgrade to BBB-
- 103 FTEs (purchasing, grants and contracts, and budget units) were transferred from the System Office to the universities on July 1<sup>st</sup>
- FY 2018 University Operating Budget and related documents are in process targeting September Board meeting for consideration

# State of Illinois – General Revenue Fund Estimated Accumulated Unpaid Vouchers and % of Appropriation

Total Accounts Payable at Fiscal Year End



No full state budget enacted in FY16 or FY17.

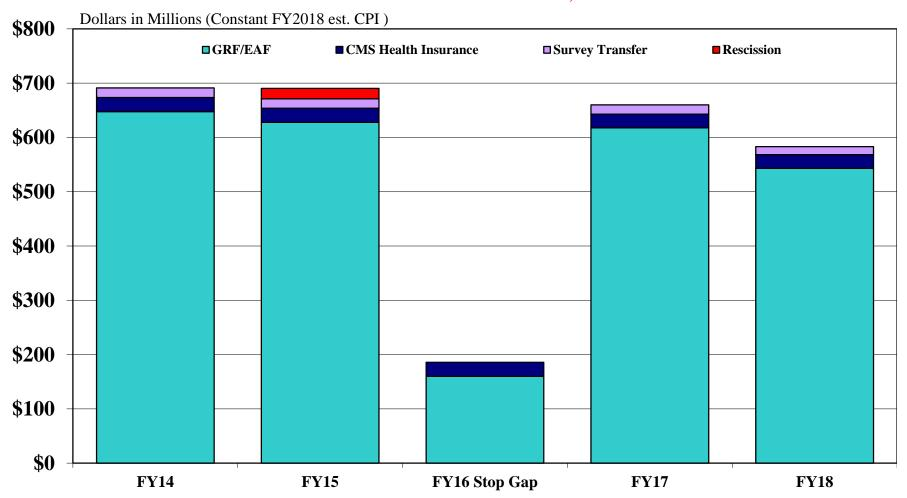
Appropriations based on CGFA Budget Summaries.

### University of Illinois

#### Appropriation for FY 2014 – FY 2018

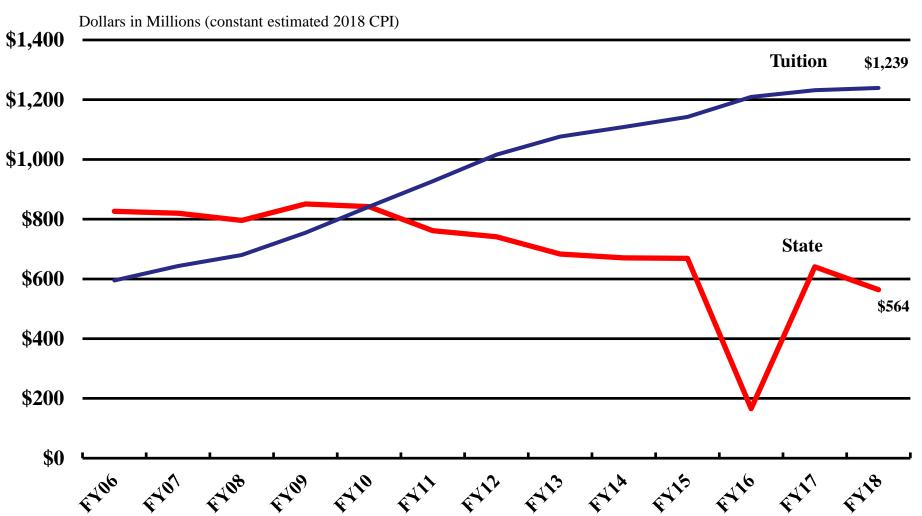
(Dollars in Millions)

#### Total Enrollment Fall 2016 over 81,400



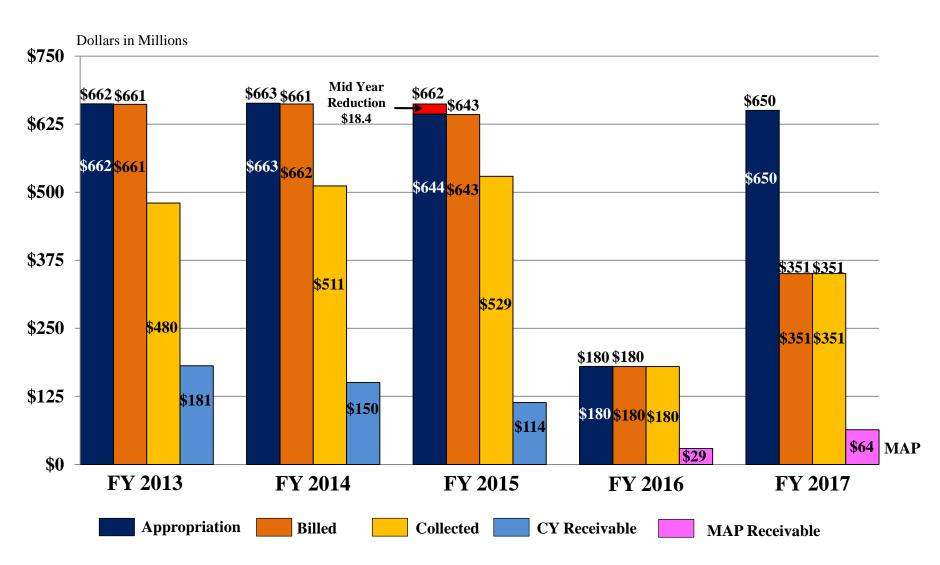
#### State and Tuition FY 2006 – FY 2018

- Total Enrollment FY 2006 over 72,100
- Total Enrollment FY 2017 over 81,400



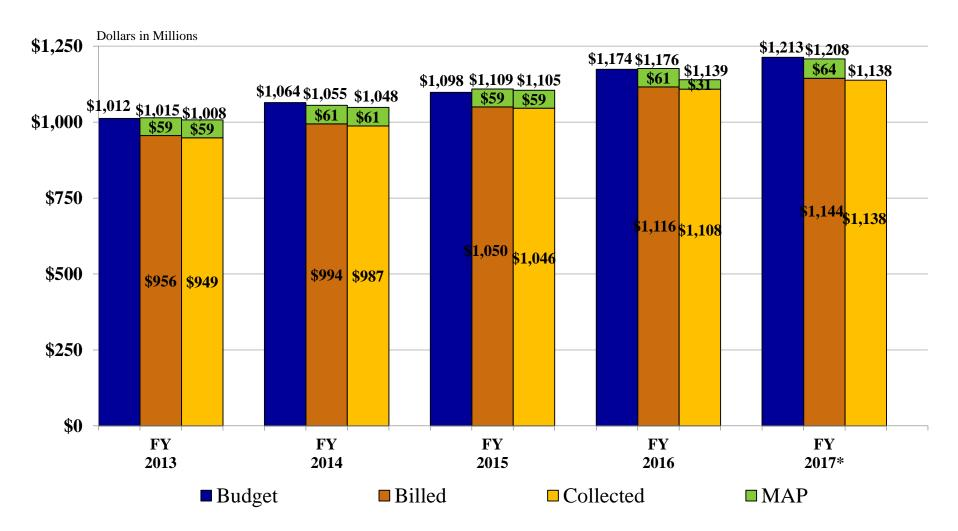
#### **State Appropriation Revenue**

Billings and Collections through June 30, 2017



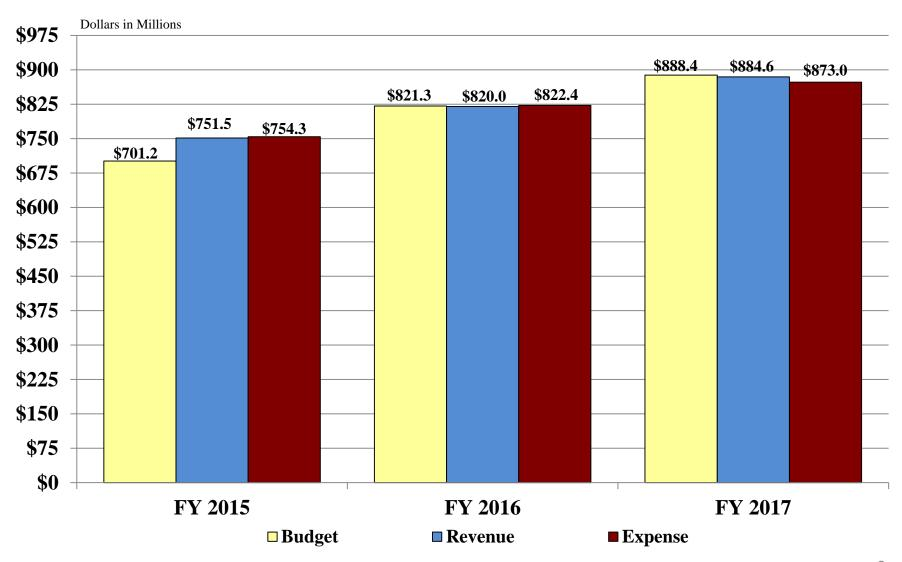
#### **Income Fund (Tuition) Revenue**

Fiscal Years 2013 – 2017 Billings and Collections through June 30<sup>th</sup>



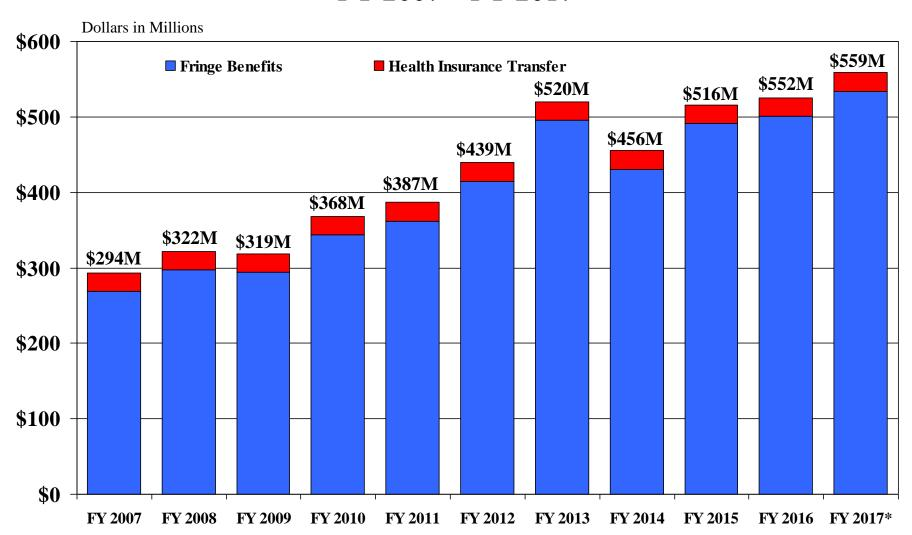
\*preliminary

#### Hospital Revenue/Expense/Net Income Fiscal Year 2015 - 2017 through May 31st



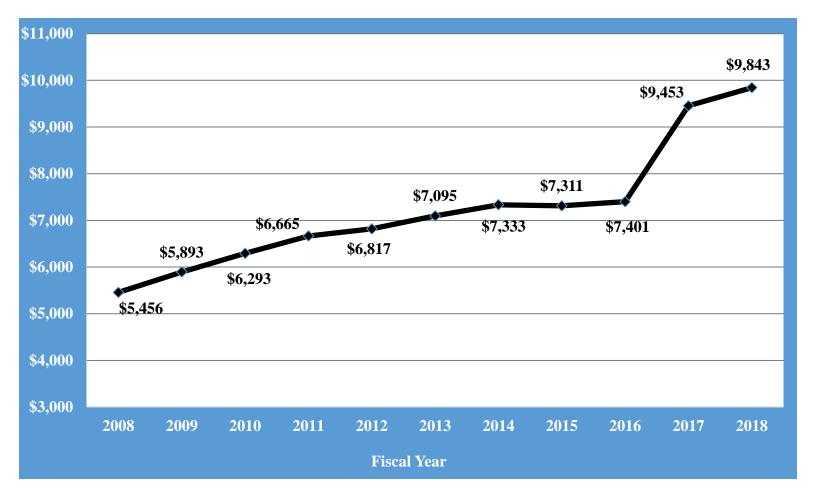
### Payments on Behalf Fringe Benefits

FY 2007 – FY 2017



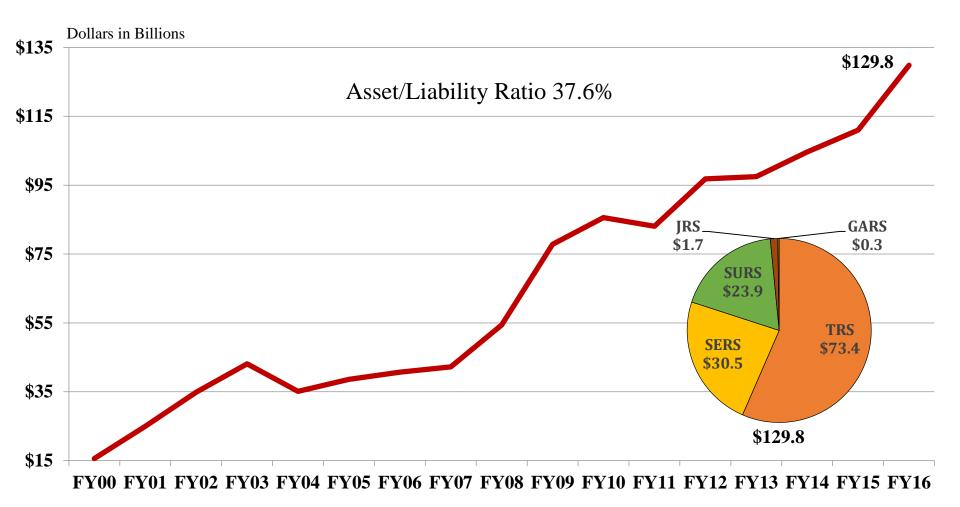
# State of Illinois Employees' Group Health Insurance Liability Liability per Participant

FY 2008 – FY 2018



Source: FY 2018 Liabilities of the State Employees' Group Health Insurance Program, Commission on Government Forecasting & Accountability, March 2017.

## State of Illinois Unfunded Public Pension Obligations (SERS, SURS, JRS, GARS, TRS)



# Payments on Behalf State University Retirement System

FY 2007 – FY 2017

