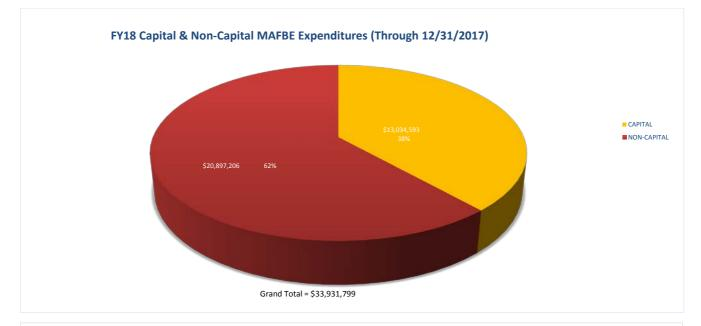
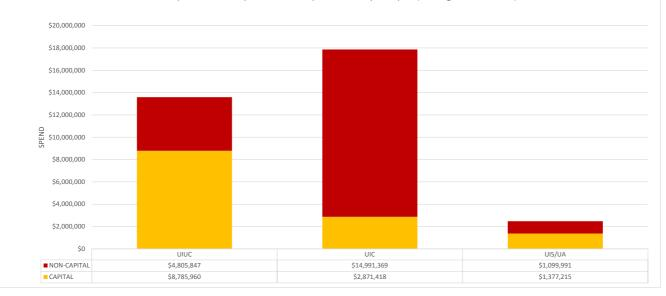
# **MAFBE Report to the Board of Trustees**

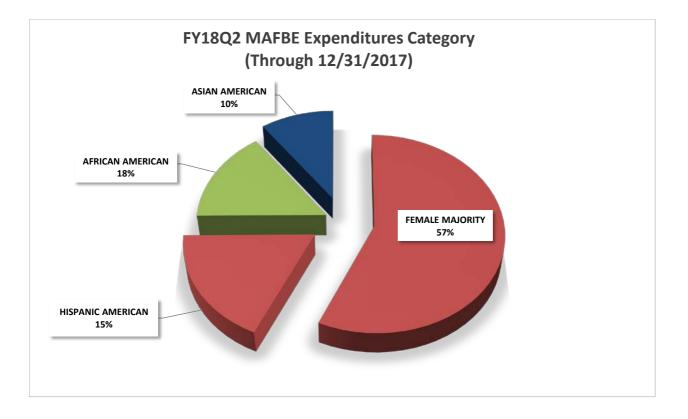
## **University of Illinois**

Attached is a report that responds to the Board of Trustees' request for periodic information on MAFBE expenditures. The report lists expenditures by MAFBE vendor for the period of July 1, 2017 through December 31, 2017. The data are summarized in the first chart for capital and non-capital MAFBE expenditures in total, by campus and by category. The second chart lists total expenditures for the reporting period by MAFBE vendor.



FY18 Capital & Non-Capital MAFBE Expenditures by Campus (Through 12/31/2017)





VENDOR NAME	Minority-Category	FY18 Q1 (Through 9/30/2017)	FY18 Q2 (Through 12/31/2017)	FY18 (Through 12/31/2017)
CHICAGO LIGHTHOUSE FOR PEOPLE WHO ARE BLIND AND VISUALLY I	DISABLED/SHELTERED/REHABILITATION	1,916,235	2,322,640	4,238,874
MECCOR INDUSTRIES LTD		317,964	888,584	1,206,548
CORPORATE TRAVEL PLANNERS INCORPORATED FOSTER JACOB INC	FEMALE MAJORITY FEMALE MAJORITY	664,243	460,742	1,124,986
PRECISION BUILDERS ASSOCIATES INC	FEMALE MAJORITY	1,113,868 644,341	435,727	1,113,868 1,080,069
MLN ENTERPRISE	FEMALE MAJORITY	841,257	228,609	1,069,865
J-MAC ASSOCIATES LIMITED	FEMALE MAJORITY	607,067	147,253	754,320
OLD VETERAN CONSTRUCTION INC	HISPANIC AMERICAN MALE	356,411	391,012	747,423
KAVE INC	FEMALE MAJORITY	538,117	205,684	743,801
COMMERCIAL FLOOR COVERING INC/TSI COMMERCIAL FLOOR COVERING	FEMALE MAJORITY	87,585	651,818	739,402
FICEK ELECTRIC COMMUNICATION SYSTEMS INC	FEMALE MAJORITY	332,959	375,150	708,108
MIDWAY CONTRACTING GROUP LLC TSI COMMERCIAL FLOOR COVERING INC	HISPANIC AMERICAN MALE FEMALE MAJORITY	170,718	414,451	585,169
MATRIX INTEGRATION LLC	FEMALE MAJORITY	563,401 382,515	165 525	563,401 548,050
CONECTA GROUP INCORPORATED	HISPANIC AMERICAN MALE	487,860	165,535	487,860
VALOR TECHNOLOGIES INCORPORATED	HISPANIC AMERICAN MALE	432,547	53,258	485,805
IW G INC	HISPANIC AMERICAN MALE	189,000	263,000	452,000
STOCKS BUSINESS FURNITURE	FEMALE MAJORITY	14,837	407,204	422,040
MONTERREY SECURITY CONSULTANTS INC	HISPANIC AMERICAN MALE	189,721	232,004	421,725
ON THE JOB CONSULTING INC/PIXO	FEMALE MAJORITY	184,100	236,432	420,531
PRAIRIE FIRE SPRINKLER INC	FEMALE MAJORITY	40,854	344,158	385,012
NEW STAR INC		210,248	132,105	342,353
NATIONAL HVACDBA NATIONAL INSULATION INC		314,015	21,221	335,236
UJAMAA CONSTRUCTION INCORPORATED NEW BEGINNINGS CONTRACTORS INC	AFRICAN AMERICAN MALE AFRICAN AMERICAN MALE	331,770		331,770
SOUTHLAND CUSTOM DECORATING INC	FEMALE MAJORITY	94,127	192,123	286,250
INTERNATIONAL QUALITY CONTRACTING INC	AFRICAN AMERICAN FEMALE	285,197 279,025		285,197 279,025
NESTBUILDERS INC DBA DBHMS	HISPANIC AMERICAN MALE	196,670	78,978	275,648
MOODY NOLAN INCORPORATED	AFRICAN AMERICAN MALE	244,099	12,600	256,699
PRAIRIE RESTORATIONS INCORPORATED	FEMALE MAJORITY	129,985	125,588	255,573
ELECTRICAL CONTRACTORS INC	FEMALE MAJORITY	149,504	104,942	254,446
COOK FASSER ASSOCIATES INCORPORATED	FEMALE MAJORITY	234,307	9,208	243,514
KRUT'S ELECTRIC INCORPORATED	FEMALE MAJORITY	140,710	127,062	267,773
F J ROBINSONS CONTRACTING	AFRICAN AMERICAN MALE	124,805	107,404	232,209
LCM ARCHITECTS LLC		144,063	70,326	214,389
MARKET CONTRACTING SERVICES INC		132,557	65,990	198,547
ELETE CONSTRUCTION AND ENVIRONMENTAL INC VON ALST OPERATING LLC	AFRICAN AMERICAN MALE FEMALE MAJORITY	132,683	54,909	187,592
VEYA INC	AFRICAN AMERICAN MALE	181,565 137,601	5,212 41,880	186,777 179,481
BAILEY EDWARD DESIGN INC	FEMALE MAJORITY	127,159	41,880	176,086
JRH ENTERPRISES INC	FEMALE MAJORITY	145,957	25,306	171,263
OLYMPIC CONSTRUCTION COMPANY LLC	FEMALE MAJORITY	- ,	167,983	167,983
PSC INDUSTRIAL CONTRACTORS LLC	FEMALE MAJORITY		166,639	166,639
INTER-CITY SUPPLY COMPANY INC	AFRICAN AMERICAN FEMALE	80,017	83,870	163,888
ANDERSON LOCK COMPANY LTD	FEMALE MAJORITY	87,551	75,444	162,994
RESOURCE ONE OF ILLINOIS LLC	FEMALE MAJORITY	110,361	45,397	155,758
ILLINI SUPPLY INCORPORATED MILLER BUILDING GROUP		5,472	147,187	152,659
RIS CONSTRUCTORS INC	AFRICAN AMERICAN MALE FEMALE MAJORITY	151,380		151,380
NES INC	HISPANIC AMERICAN MALE	146,046	1,015	147,061
JP EXCAVATING AND TRUCKING	AFRICAN AMERICAN FEMALE	100,755 64,860	44,523 78,743	145,278 143,603
NATIONAL PAINTING INCORPORATED	FEMALE MAJORITY	108,571	34,690	143,261
INTERACTIVE DESIGN INC	AFRICAN AMERICAN FEMALE	63,732	76,958	140,690
TEMCO HEATING AIR CONDITIONING INC	FEMALE MAJORITY	136,863		136,863
JAMESON SHEET METAL INC	FEMALE MAJORITY	88,458	48,271	136,729
MIDWEST MOVING AND STORAGE INC	HISPANIC AMERICAN MALE	75,968	58,212	134,180
SUPPLIED INDUSTRIAL SOLUTIONS INC	AFRICAN AMERICAN MALE	98,349	32,117	130,466
PREMIER STAFFING SOURCE INC	AFRICAN AMERICAN FEMALE	100,571	28,495	129,065
RUBINOS MESIA ENGINEERS INC		61,746	63,386	125,132
GREEN HOME EXPERTS LLC KCOM TRANSPORT SERVICES INC	FEMALE MAJORITY FEMALE MAJORITY	124,675		124,675
RTM ASSOCIATES INC	ASIAN AMERICAN MALE	18,900	104,760	123,660 123,635
REAL DESIGNS INC	FEMALE MAJORITY	54,012 77,518	69,624 43,593	123,635
JSR ENTERPRISES INC	AFRICAN AMERICAN FEMALE	95,113	45,595	121,111
ROBERT L MILLER ASSOCIATES INC	AFRICAN AMERICAN MALE	118,367	1,846	120,008
STUDIO V DESIGN INCORPORATED	ASIAN AMERICAN FEMALE	119,695	_,0	119,695
FRANKLYNN INC/CHEMICAL MAINTENANCE INC CMI	FEMALE MAJORITY	75,655	39,821	115,477
SNTIAL TECHNOLOGIES INCORPORATED	ASIAN AMERICAN MALE	113,145		113,145
ELECTRONIC KNOWLEDGE INTERCHANGE COMPANY	AFRICAN AMERICAN MALE	55,400	55,250	110,650
AMERICAN SURVEYING AND ENGINEERING PC	HISPANIC AMERICAN MALE		110,150	110,150
CCS INTERNATIONAL INC	ASIAN AMERICAN MALE	50,760	56,753	107,513
MEP INFRASTRUCTURE SOLUTIONS INCORPORATED	HISPANIC AMERICAN MALE	49,537	55,375	104,912
JM POLCURR INC	HISPANIC AMERICAN MALE	59,023	45,577	104,600

STAMPOREABBA MARCA MARTALMBASAALMARUMOSOMA DELADARDAALMAALMAALMAALMARUMOSOMA DELADARDAALMAALMAALMAALMARUMOS	VENDOR NAME	Minority-Category	FY18 Q1 (Through 9/30/2017)	FY18 Q2 (Through 12/31/2017)	FY18 (Through 12/31/2017)
Intra Gamma RestructIntal AddataIntal AddataIntal AddataIntal AddataSinter Line Gamma ConstructADDA MARCONARAADDAADDAADDASinter Line Gamma ConstructADDA MARCONARAADDAADDAADDASinter Line Gamma ConstructIntal AddataADDAADDAADDASinter Line Gamma ConstructIntal AddataIntal AddataADDAADDASinter Line Gamma ConstructIntal AddataIntal AddataADDAADDAADDASinter Line Gamma ConstructIntal AddataIntal AddataADDAADDAADDAADDASinter Line Gamma ConstructIntal AddataIntal AddataADDAA			45,313	58,950	104,263
Circle San AreaFinder MachineFinder MachineFinder MachineFinder MachineFinder MachineROMA MARCON MARCA MAR			69,749	30,932	
SINTER TRUE OF LOCATING TO TRUE OF ALLADM AND ALL ADD ALLADM AND ALL ADD ALL					
PH SAUCHAR DE LADOR DE					
NAME ADDATES OF ALL ADDATES AD					
CLOUPER LICE CONTRACT FUELELEZELEZELEZALLIS CAMARA TRUCKATIONALMILLIS ALMARA TRUCKATIONAL62.0012.30LISCONDAL ALCONDUTALMILLIS ALMARA TRUCKATIONAL62.0013.30LISCONDAL ALCONDUTALMILLIS ALMARA TRUCKATIONAL62.0013.30LISCONDAL ALCONDUTALMILLIS ALMARA TRUCKATIONAL70.0070.00DISTON JELLIS ALCONDUTALMILLIS ALMARA TRUCKATIONAL70.0070.00STRAMTON SILEMILLIS ALMARA TRUCKATIONAL70.0070.00STRAMTON SILEMILLIS ALMARA TRUCKATIONAL70.0070.00STRAMTON SILEMILLIS ALMARA TRUCKATIONAL70.0070.00MILLIS ALMARA TRUCKATIONAL70.0070.0070.00MILLIS ALMARA TRUCKATIONAL<					
IDSCENDENTIONS IDSCENDENTIONS IDSCENDENTIONS IDSCENDENTIONS 	G COOPER OIL COMPANY INC	FEMALE MAJORITY			
DNC CORRECTION SUPPORT SUCCESS OF ADDRESS OF ADDR	AM BUS COMPANY INCORPORATED	AFRICAN AMERICAN FEMALE	63,377	19,268	82,645
TIPMA CONCERNMENTLAUADLA			82,286		82,286
ICHNOLON UNDERLANDMETTSIPAREPAREPARESTIMATON NACETAMAK MANDEN NALETABLETABLESTIMATON SLOHAMEL MANDEN NALETABLETABLESTIMATON SLOHISDA ANTICON NALETABLETABLESTIMATON SLOW CONTROLHISDA CANTICON NALETABLETABLEMILLU MARA TONO NALEHISDA ANTICON NALETABLETABLEMILLU MARA TONO NALEHISDA CANTICON NALETABLETABLEMILLU MARA TONO NALEHISDA CANTICON NALEHISDA CANTICON NALETABLEMILLU MARA TONO NALEHISDA CANTICON NALEHISDA CANTICON NALEHISDAMILLU MARA TONO NALEHISDA CANTICON NALEHISDA CANTICON NALEHISDA CANTICON NALEMILLU MARA TONO NALEHISDA CANTICON NALEHISDA CANTICON NALEHISDA CANTICON NALEMILLU MARA TONO NALEHISDA CANTICON NALEHISDA CANTICON NALEHISDA CANTICON NALEMILLU MARA TONO NALEHISDA CANTICON NALEHISDA CANTICON NA					
INDER TORONALLICTAUX MAURITYTAUX MAURITYTAUXTAUXDYRATHICSLORG GURNYADMA MARCAN MALCTAUXTAUXDYRATHICSLORG GURNYHISSMA CARRENA MALCTAUXTAUXDYRATHICSLORG GURNYHISSMA CARRENA MALC4.1064.007DAULDURD SINUTCEN KONG GURNYHISSMA CARRENA MALC4.1064.007DYRATHICSLORG GURNYHISSMA CARRENA MALC4.0004.007DYRATHICSLORG GURNYHISSMA CARRENA MALC4.0004.001DYRATHICSLORG GURNYHISSMA CARRENA MALC4.0004.001DYRATHICSLORG GURNYHISSMA CARRENA MALC4.0014.001DYRATHICSLORG GURNYHISSMA CARRENA MALC4.0014.001DYRATHICSLORG GURNYHISSMA CARRENA MALC4.0014.001DYRATHICSLORG GURNYHISSMA CARRENA MALC4.0014.001DYRATHICSLORG GURNYHISSMA CARRENA MALC4.0014.001SALDING GURNYHISSMA CARRENA MALC4.0014.0014.001SALDING GURNYHISSMA CARRENA MALC4.0014.0014.001S					
Spin Autoritics LickYates <t< td=""><td></td><td></td><td></td><td></td><td></td></t<>					
ENRICLY MERCAN MARC7.1007.1007.200BURLING MURICAN MACCO190400040.30634.0057.200MURICAN TARCIN MARC19040040.30634.0057.200MURICAN TARCIN MARC19040010.30060.5067.300DOULLACTRIK, SKINGS CMIRA19040010.30060.5067.300MURICAN MERCAN MARC12.30040.5067.300MURICAN MERCAN MARC12.30040.5067.300MURICAN MERCAN MARC12.30040.5067.300MURICAN MERCAN MARC12.30040.7017.300MURICAN MERCAN MARC12.30040.7017.300MURICAN MERCAN MARC10.3007.3007.300MURICAN MERCAN MARC10.3007.3007.300MURICAN MERCAN MARC10.3007.3007.300MURICAN MERCAN MARC10.3007.3007.300MURICAN MERCAN MARC40.4007.3007.300MURICAN MERCAN MERCAN MERCAN MARC40.4007.3007.300MURICAN MERCAN				79,318	
MED BUDDUNDEDMEDIAL CAMERCA MAREMEDIAMEDIAMEDIAMEDIAWOUT AND CONTROL MAREMEDIA <td></td> <td></td> <td></td> <td></td> <td></td>					
WOIP FUNCTION (INFORM INFORM CENTRANCH AND	MZI BUILDING SERVICES INC/MZI GROUP INC	HISPANIC AMERICAN MALE		77,554	
Diversity of the sector of	BAUER LATOZA STUDIO LIMITED	HISPANIC AMERICAN MALE	43,306	34,075	77,381
OPENAGO GOUPTINON CONTANYHISTANIC AMERICAN MALE1.1384.0394.0312.336NANGLO GOUPTINOHISTANIC AMERICAN MALE1.3354.0317.3377.337NANGLO MODUNS KOUDINGATOHISTANIC AMERICAN MALE1.3377.3377.337NANGLO MODUNS KOUDINGATOHISTANIC AMERICAN MALE6.336.3336.333NANGLO MODUNS KOUDINGATOMARCAN MARIA6.3316.3386.333NANDELSIGE KOUDINGATOMARCAN MARIA6.336.3326.332NANDELSIGE KOUDINGATOMARCAN MARIA6.3436.3326.332SIGO INCMARCAN MARIA6.3436.3326.332NANDER MODUNS SIGUES TO MUDAL SIGUES MARIANA6.3436.3326.332NANDER MODUNS SIGUES NULLING TO MUDAL SIGUES MARIANA6.3436.3326.332NANDER MARIAN SIGUES NULLING SIGUES MARIANA6.3436.3326.332NANDER MARIAN SIGUES NULLING SIGUES MARIANA6.3437.3236.332NANDER MARIAN SIGUES NULLING SIGUES MARIANA6.3437.3236.332NANDER MARIAN SIGUES NULLING SIGUES MARIA6.3417.337.3337.335NANDER MARIAN SIGUES NULLING SIGUES MARIA6.3417.3357.3357.3357.335NANDER MARIAN SIGUES NULLING SIGUES MARIAN7.3417.3557.3567.3557.3567.3557.3567.3557.3567.3557.3567.3557.3557.3567.3557.3557.3557.3557.3557.3557.3557.3557.3557.355 <t< td=""><td>WOLF ELECTRIC INC</td><td>FEMALE MAJORITY</td><td>67,545</td><td>8,830</td><td>76,375</td></t<>	WOLF ELECTRIC INC	FEMALE MAJORITY	67,545	8,830	76,375
NAMED GROUP INCHISTARIC AMERICAN MALE3.0.009.0.2019.3.260PIDATES MIGRATOR INCHINALE AMERICAN MALE3.2.007.3.67PIDATES MIRICATORIS NORDARTOHINALE MODITY3.4.825.3.60PIDATES MIRICATORIS NORDARTOHINALE MODITY6.4.825.3.60BALLSTORIA AMERICAN MALE6.4.826.3.63SANCHEZ MISCOLATORIS OF LLINOS LTOMIRICAN MAREICAN MALE6.4.886.3.63SANCHEZ MISCOLATORIS OF LLINOS LTOMIRICAN MAREICAN MALE6.4.886.3.7.00COLDER STENS OF SERVICE OF LLINOS LTOMIRICAN MAREICAN MALE6.4.880.1.0.26.3.7.00SANCHEZ MISCOLATORIS OF LLINOS LTOMIRICAN MAREICAN MALE6.4.880.1.0.26.3.7.00COLDER STENS OF SERVICE OF LLINOS LTOMIRICAN MALE6.4.180.1.0.26.3.7.00UNILLINA MAREICAN FIRMALMIRICAN MALE6.4.180.1.0.26.3.7.00MIRICAN MAREICAN FIRMALMIRICAN FIRMAL7.3.7.007.3.5.66.3.7.00MIRICAN MAREICAN FIRMALMIRICAN FIRMAL7.3.7.007.3.5.66.3.7.00MIRICAN MAREICAN FIRMALMIRICAN FIRMAL7.3.7.007.3.5.67.3.7.00MIRICAN MAREICAN FIRMALMIRICAN FIRMAL7.3.7.007.3.7.007.3.7.00MIRICAN MAREICAN FIRMALMIRICAN FIRMAL7.3.7.007.3.7.007.3.7.00MIRICAN MAREICAN FIRMALMIRICAN FIRMAL7.3.7.007.3.7.007.3.7.00MIRICAN MAREICAN FIRMALMIRICAN FIRMAL7.3.7.007.3.7.007.3.7.00MIRICAN FIRMAL MAREICAN FIRM			45,840	30,449	76,289
UNIVERSIDATION INC.INSTANCE AMPRICAN MAREE12.00017.07017.07017.070RAAGE MPRICOVERES INCFENALE MADERIY63.3315.4063.33SURVERS SINCENTS INC.FENALE MADERIY63.3363.4063.40SURVERS SINCENTS INC.INSTANCE AMPRICAN MARE64.4864.48SURVERS SINCENTS INC.INSTANCE AMPRICAN MARE63.4817.1664.48SURVERS SINCENTS INC.INSTANCENTARE63.4917.1663.49SURVERS SINCENTS INC.INSTANCENTARE63.4917.1663.49SURVERS SINCENTS INC.INSTANCENTARE63.4917.1663.49VIVA LAN ANDERSKAT MAREE63.47017.4363.4917.16VIVA LAN ANDERSKAT MAREE63.47017.4363.4917.16VIVA LAN ANDERSKAT MAREE63.47017.3617.1617.16VIVA LAN ANDERSKAT MAREE63.47017.3617.3617.16VIVA LAN ANDERSKAT MAREE63.47017.3617.3617.26VIVA LAN ANDERSKAT MAREE17.3617.3617.3617.36VIVA LAN ANDERSKAT MAREE17.3617.3617.3617.36VIVA LAN ANDERSKAT MAREE17.3717.3617.3617.36VIVA LAN ANDERSKAT MAREE17.3617.3617.3617.36VIVA LAN DENSKAT MAREE17.3617.3617.3617.36VIVA LAN DENSKAT MAREE17.3617.3617.3617.36VIVA LAN DENSKAT MAREE17.3617.3617.3617.36 <td< td=""><td></td><td></td><td></td><td></td><td></td></td<>					
IRUNATE NUMBER CONSTRUCTIONS INCORPORATEDFEMALE MADDITY1,1971,1971,197BIALSON INCOURSENTEFRANCE MADDITY54.8226.4306.430BIALSON INCOURSENTEHILPANA MERICAN MALE6.4306.430NULLIPANA ENFORMSTONHILPANA MERICAN MALE6.4306.430NULLIPANA ENFORMSTONSANA MAREACAN MALE6.4306.430SIGNINESANA MAREACAN MALE6.4306.430ENVIRUNGENTA SYSTEM DESIGNINESANA MAREACAN MALE6.4306.430ENVIRUNGENTA SYSTEM DESIGNINESANA MAREACAN FINAL6.4306.430ENVIRUNGENTA SYSTEM DESIGNINESANA MAREACAN FINAL6.4306.430ENVIRUNGENTA SYSTEM DESIGNINESANA MAREACAN FINAL6.4306.430ENVIRUNGENTA SYSTEM DESIGNINESANA MAREACAN FINAL6.4306.430ENVIRUNGENTA SYSTEMFRANCE MARCAN FINAL6.4306.430ILLIDD CATONINESSAND AND MERCAN FINAL6.4306.4306.430ILLIDD CATONINESSANDFRANCE MARCAN MALE6.3036.3326.340ILLIDD CATONINESSANDFRANCE MARCAN MALE6.3022.3226.304ILLIDD CATONINESSANDFRANCE MARCAN MALE6.3032.3435.340ILLIDD CATONINESSANDFRANCE MARCAN MALE6.3032.3435.340ILLIDD CATONINESSANDFRANCE MARCAN MALE6.3032.3435.343ILLIDD CATONINESSANDFRANCE MARCAN MALE6.3032.3435.343ILLIDD CATONINESSANDFRANCE MARCAN MALE6.3032.3435.343<					
PARAGE NAME OF FORCE SINCFEAAL MADE INSame of Same				54,720	
BAUR OF AND DURAVEY NORPOORTD         AFECA AMERIA MAR I         Co.000         Co.0000         Co.000				15 740	
SINCE SPECTAL MARKEL MARKEL         6,0.83         6,0.83         6,0.83           MULLINNA FRONTSONULSINGS D'ILLINOIS L'ID         MARIELON MARKEL (S. 1235         21,7.6         6,3.81           SIRCE NR         DISABELON/METERD/BERNABLITATION         6,3.93         21,7.6         6,3.70           WINDAMERTA SSTERS DESIGN INCO         ASMA MARIELON MARKEL         60,403         6,3.70         6,3.70           WINDAMERTA SSTERS DESIGN INCO         ASMA MARIELON FRANLE         6,4.81         0,0.72         6,3.70           WINDAMERTA SSTERS DESIGN INCOMPORTING         ASMA MARIELON FRANLE         6,4.81         0,0.72         6,3.70           TOTTO FORMONING         FRANLE MARIELON FRANLE         6,4.81         0,0.70         6,7.83         5,7.70           RULID DORTONING         FRANLE MARIELON MARKEL         3,5.70         5,7.70         5,7.70           RURIELON DORTONIC         HISPARIC MARKELON MARKEL         3,5.70         5,7.30         5,7.30           RURIELON MARKELON MAR				15,740	
MILLINGS TOM. SIGNAL SIXENCY OF LINDING MATCH CONSTRUCT SIX PROVIDED TATAL SYSTEMS OF SIXENCY OF AN ADMESSIX MALE66,8966,89ENVERDMENTAR SYSTEMS OF SIXENCYSAMA ADMESSIX MALE63,7063,70IVAL SIA NODESSIX INCSAMA ADMESSIX MALE64,801,0163,70IVAL SIA NODESSIX INCSAMA ADMESSIX MALE64,801,0164,81IVAL SIA NODESSIX INCSAMA ADMESSIX MALE80,7064,81IVAL SIA NODESSIX INCSAMA ADMESSIX MALE80,7064,81IVAL SIA NODESSIX INCSAMA ADMESSIX MALE80,7078,81IVAL SIA NODESSIX INCSAMA ADMESSIX MALE80,6078,81IVAL SIA NODESSIX INCOMARDESAMA ADMESSIX SIA NAME80,6078,81IVAL SIA NODESSIX INCOMARDESAMA ADMESSIX SIA NAME80,6078,70IVAL SIA NODESSIX INCOMARDESAMA ADMESSIX SIA NAME80,6078,70IVAL SIA NODESSIX INCOMARDEAFRICAN ADMESSIX SIA NAMESIX ADMESSIX78,70IVAL SIA NODESSIX INCOMARDEAFRICAN ADMESSIX SIA NAMESIX ADMESSIX78,70IVAL SIA NODESSIX INCOMARDEAFRICAN ADMESSIX ADMESSIX78,70IVAL SIA NODESSIX INCOMARD			00,550	66.048	
SICD NCDisAleLINGENTER/INFORMALETINON4,2882,17.616,37.01UNA INSCRIPTION NCASIAN AMERICAN FIRAME6,37.016,37.01UNA INSCRIPTION NCASIAN AMERICAN FIRAME6,37.016,37.01UNA INSCRIPTION NCMINIAN MARINA FIRAME0,37.016,31.00UNA INSCRIPTION NCMINIAN MARINA FIRAME0,30.016,31.00UNA INSCRIPTION NCMINIAN MARINA FIRAME0,30.016,31.00UNA INSCRIPTION NCMINIAN MARINA FIRAME0,30.016,31.00MURED CONSULTANTS INCORDORATEDINMALE MADRITY3,30.012,32.016,30.01UNA INSCRIPTION NCMINIAN MARINA3,37.011,32.026,30.01MURED CONSULTANTS INCORDORATEDINMALE MADRITY3,31.011,32.036,30.01MIRED RESERVESTING STINC STINCMINIAN MARICAN MARIE3,37.011,32.036,34.03MINIAN MARINA MARIEN MARIE3,37.011,32.036,34.036,34.03MINIAN MARIEN MARIEN MARIEN MARIE3,57.011,32.036,34.036,34.03MINIAN MARIEN MARIEN MARIEN MARIEN MARIE3,57.011,32.036,34.036,35.03MINIAN MARIEN MARIEN MARIEN MARIEN MARIEN MARIEN4,46.016,53.036,34.036,35.03MINIAN MARIEN MARIEN MARIEN MARIEN MARIEN MARIEN4,46.016,53.036,34.036,34.03MINIAN MARIEN MA	MILLENNIA PROFESSIONAL SERVICES OF ILLINOIS LTD	ASIAN AMERICAN MALE	65,438	,	
Viv ASIN ADDRESADER STOCK         SAMDA MERICAN FEMALE         SAMDA         BASIN ADDRESADER STOCK         BASIN ADDRESADER STOCK <td< td=""><td>SEICO INC</td><td>DISABLED/SHELTERED/REHABILITATION</td><td></td><td>21,716</td><td></td></td<>	SEICO INC	DISABLED/SHELTERED/REHABILITATION		21,716	
IMALTIN DUCATION RESEARCH ASSOCIATES INCFEMALE MADRITY61.4881,01262.303TOUTERY PLUNINGS LUCHEMANDER MAREL62.41562.41562.415LEAD IT COMPORATIONASIM AMERICAN FEMALE30.70730.31061.180PRIMERA INCIDENES LUCFEMALE MADRITY32.30927.85675.707GLOBAL WARE TENDLO STORMATEDFEMALE MADRITY54.1213.58857.707GLOBAL WARE TENDLOOP NATEDFEMALE MADRITY54.1213.58855.954TERRA LEMOLITONFEMALE MADRITY54.1213.58655.954RERA DEMOLITONFEMALE MADRITY32.32232.86454.866CURAN WARE TENDLOOP NEAPRICAN MARELCAN MALE3.9511.86.95554.866EQUIPMENT INTERNATIONAL LTDFEMALE MADRITY32.32253.8153.832EQUIPMENT INTERNATIONAL LTDFEMALE MADRITY32.35735.85735.857ESUIDA MARE TENDLOOP NEAPRICAN MARELCAN MALE44.656.93353.747ESUIDA MARE CONTRACTORS INCAPRICAN MARELCAN TENALE3.5381.521253.83EQUIPMENT INTERNATIONAL LTDFEMALE MADRITY3.861.521253.83ADUGA LECTRIC INCAPRICAN MARELCAN TENALE3.5391.541250.600EDUIPMENT INTERNATIONAL LTDFEMALE MADRITY3.861.521250.600ADUGA LECTRIC INCAPRICAN MARELCAN TENALE3.5391.542150.600ADUGA ASSOCIATES LLCAPRICAN MARELCAN TENALE3.6501.521250.600ADUGA ASSOCIATES LLC	ENVIRONMENTAL SYSTEMS DESIGN INC	ASIAN AMERICAN MALE	63,780		63,780
TUTION PLUMBING CONTRACTORS LLCHIGAMIC AMERICAN FEMALE20,41500,31061,130LED TO COMPORTORFEMALE MADORITY32,02027,85660,753HILLCD DISTINGTINGFEMALE MADORITY57,81657,816MURR CONSULTAN SICOMPORATEDFEMALE MADORITY57,81657,816MURR CONSULTAN SICOMPORATEDHERALE MADORITY57,81657,817GLOBAL WATER TECHNOLOGY INCHISPANC MAREICAN MALE30,76625,82256,823MURR CONSULTAN SICOMPORATEDHISPANC MAREICAN MALE35,5118,50554,465BONGHENE STRUCES INCHISPANC MAREICAN MALE55,71057,710VIGIAL MARTER TECHNOLOGY INCHISPANC MAREICAN MALE55,5154,465BONGHENE STRUCES INCFEMALE MADORITY24,50325,66454,166BOLYMELI BUILDING CONTRACTORS INCFEMALE MADORITY23,53326,85755,710CILL MARGINO MALE45,60081,05155,73551,456BOLYMELI BUILDING CONTRACTORS INCFEMALE MADORITY23,53326,56351,415BOLYMELI BUILDINGFEMALE MADORITY23,53321,55146,06351,415RUMSH ARCHTECTS INCFEMALE MADORITY23,53321,55146,06351,415RUMSH ARCHTECTS INCFEMALE MADORITY23,53525,56445,836ROSS DARNET ARCHTECTS INCFEMALE MADORITY23,65221,51146,063RUMSH ARCHTECTS INCFEMALE MADORITY45,70345,70345,703RUMSH ARCHTECTS INCFEMALE MADORITY45,703 <t< td=""><td>VIVA USA INCORPORATED</td><td>ASIAN AMERICAN FEMALE</td><td>63,419</td><td></td><td>63,419</td></t<>	VIVA USA INCORPORATED	ASIAN AMERICAN FEMALE	63,419		63,419
ILAD ICONPORATIONADMA MARICAN FEMALE0.0700.1100.110PRIMERA RIGGNEERS LIDFEMALE MADRIY22,0027,8667,85MURE OCUSULTARIS INCORPATEDFEMALE MADRIY54,1215,8857,70GLODA UNTER FENDALOR MARCAN MALE54,0215,8355,94MURE OCUSULTARIS INCORPATEDFEMALE MADRIY54,1215,86355,94MURE OCUSULTARIS INCORPATEDARICAN MARECAN MALE3,5118,50554,86GUOLA UNTER FENDACORPATEDARICAN MARECAN MALE3,51118,50554,86GUORU LING INCONCONSON CARICAN MARECAN MALE3,51118,50554,86GUORULL BUILDING CONTRACTOS INCOFEMALE MADRIY3,25258,3153,316GUORULL BUILDING CONTRACTOS INCOFEMALE MADRIY3,25332,83732,837GUORULL BUILDING CONTRACTOS INCOFEMALE MADRIY3,25332,83732,837GUILDING INCOFEMALE MADRIY3,3332,83732,837GUILDING INCOFEMALE MADRIY3,3332,83732,837GUILDING INCOFEMALE MADRIY3,3332,83732,837GUILDING INCOFEMALE MADRIY3,3332,83734,860GUORULL AUDING INCOFEMALE MADRIY3,3332,83734,860GUISDIA MARECAN MALE3,3312,22546,36146,961GUISDIA MARECAN MALE3,3312,22546,36146,961GUISDIA MARECAN MALE3,35012,22546,36146,961GUISDIA MARECAN MALE3,26040,9			61,488	1,012	62,500
PARLEND NUCLES LTD         FMALE MADRITY         20,909         22,863         0,730           HILGO DISTIBUTINS         FMALE MADRITY         57,816         -7,886           NURER CONSULTANTS INCOMPORATED         FIBALIE MADRITY         57,816         -7,886           GLOBAL WATER TECHNOLODIN INC         HISPANIC AMERICAN MALE         30,766         25,262         56,259           GLOBAL WATER TECHNOLODIN INC         HISPANIC AMERICAN MALE         55,710         -55,740           FURIE INGINERINS SERVICES INC         FMALE MADRITY         24,503         29,664         55,165           FURIE INGUENCID DINGKON PCAC         FMALE MADRITY         23,532         28,654         55,313           FURIE INSTINUTINT INTERNATIONAL LTD         FEMALE MADRITY         23,333         28,557         52,540           FURIE INSTINUTINT INTERNATIONAL LTD         FEMALE MADRITY         23,333         25,547         52,540           FURIE INSTINUTINT INTERNATIONAL LTD         FEMALE MADRITY         23,333         25,547         52,540           FURIE INSTINUTINT INTERNATIONAL LTD         FEMALE MADRITY         23,353         25,547         52,540           FURIE INSTINUTINT INTERNATIONAL LTD         FEMALE MADRITY         23,353         53,541         53,541           FURIE INSTINUTINT INTERNATIONAL LTD </td <td></td> <td></td> <td>62,415</td> <td></td> <td>62,415</td>			62,415		62,415
HILD OF STRUETUND         FEMALE MADORITY         57.816         57.816           MURRA CONSULTATS INCOMPORATED         FEMALE MAJORITY         54.211         3.5.88         57.029           GLOBAL WATER FENDOLOGY INC         HISPANIC AMERICAN MALE         43.572         12.381         55.564           MURRA CONSULTATS INCOMPORATED         AFRICAN MALE         45.571         55.710         55.710           PURIS INDES AND JOHNSON PC         AFRICAN MARERCAN MALE         55.531         15.505         54.865           BOSINEL LILLIONG CONTRACTORS INC         AFRICAN MARERCAN MALE         55.301         52.562         52.538           BOSINE SAND JOHNSON PC         FEMALE MAJORITY         23.532         25.857         52.538           BOSINE SAND INCOMS         AFRICAN AMERICAN MALE         45.630         6.503         51.417           BULHA BAGNON         FEMALE MAJORITY         23.533         25.857         52.580           BULHA BAGNON         AFRICAN AMERICAN MARERCAN MALE         45.630         51.511         51.666           ADUNDRE ASSOCATES LLC         AFRICAN AMERICAN MARERCAN MALE         45.630         15.526         45.661           ADUNDRE ASSOCATES LLC         AFRICAN AMERICAN MARERCAN MARERCAN MARERCAN MARERCAN FEMALE         52.591         52.592         45.505					
NUMBER CONSULTANTS INCORPORATED         FAMLE MADRITY         54,122         3,588         77,700           GLOBAL WATER TECHNOLOGY INC         HISPAINC AMERICAN MALE         30,706         22,702         55,705           GLOBAL WATER TECHNOLOGY INC         HISPAINC AMERICAN MALE         35,751         55,705         55,705           TERMA DEMOLITION         HISPAINC AMERICAN MALE         35,951         35,856         56,456           DOWNED TORSON FOR         EMALE MADORITY         25,050         22,664         55,186           BOLYMEL BUILDING CONTRACTORS INC         EMALE MADORITY         35,951         25,850         35,375           BOLM BARKO INC         FEMALE MADORITY         35,953         25,860         35,375           BULM BARKO INC         FEMALE MADORITY         36,363         31,571         51,665           DAUTE ELECTRIC INC         AREICAN MARERON MALE         45,660         31,571         51,665           BULM BARKO INC         FEMALE MADORITY         30,539         31,571         51,665           BULM ARCHITECTS LIC         FEMALE MADORITY         31,385         12,226         46,516           ROSS BARNEY ARCHITECTS NIC         FEMALE MADORITY         31,385         12,226         46,516           ROSS BARNEY ARCHITECTS NIC <td< td=""><td></td><td></td><td></td><td>27,856</td><td></td></td<>				27,856	
GLOBAL WATER TECHNOLOGY NC         HISPANC AMERICAN MALE         30,76         25,22         56,022           WEBB ENGNEERING SERVICES NC         ARRCAN AMERICAN MALE         35,710         55,710           PUGH JONS AND JOMISON PC         ARRCAN MALE         35,931         18,505         54,465           BOORD SIGN CONTRACTORS NCC         ARRCAN MALE         35,931         18,505         54,465           EQUIVELUE JUGIC CONTRACTORS INCC         FENALE MAJORITY         53,252         583         53,836           EQUIVELUE JUGIC CONTRACTORS INCC         ASIAN AMERICAN MALE         46,60         53,373         53,562           EQUIVELUE JUGIC CONTRACTORS INCC         ASIAN AMERICAN MALE         4,465         6,653         51,417           BELIA BAGNO INC         FEMALE MAJORITY         19,495         13,71         14,600           NOUTE ELECTRIC INC         ARRICAN AMERICAN MALE         46,600         6,553         14,471           DIGUIS AND INFORM         FEMALE MAJORITY         14,670         46,700         46,700           NOUTE ELECTRIC INC         FEMALE MAJORITY         45,803         12,526         46,810           ROUSS BARRY ARCHTECTS INC         FEMALE MAJORITY         45,700         45,700         45,700           NOVAMED INC MARENA         FEMALE M				2 500	
WEBE BIGINEEERING SERVICES INC         AFRICAN MALE         BATTOR         BATTOR         BATTOR           UPUGI DIOS ADD INSON PC         HISPANIC AMERICAN MALE         55,710         55,710           DUGUI DIOS DINSON PC         AFRICAN MAREICAN MALE         35,511         18,605         54,465           BOSWELL BUILDING CONTRACTORS INC         FEMALE MADRITY         24,503         29,664         54,315           BOLGMENNT INSTANTONAL LITD         FEMALE MADRITY         23,933         28,887         52,500           PACE SYSTEMS INC         ASIAN AMERICAN MALE         46,650         6,105         53,731           BILLB ABOND INC         FEMALE MADRITY         19,495         51,517         51,066           ARDWORE ASSOCRTES LICC         FEMALE MADRITY         49,695         41,570         46,900           ARDWORE ASSOCRTES LICC ANDREI         FEMALE MADRITY         45,900         45,900         45,900           ARDWORE ASSOCRTES LICC ANDREI         FEMALE MADRITY         45,900         45,900         45,900           ARCHITECTS INC         FEMALE MADRITY         45,900         45,900         45,900           ARCHITECTS INC         FEMALE MADRITY         45,900         45,900         45,900           ARCHITECTS INC         FEMALE MADRITY         45,9					
TERBA DENOLITIONHISANIC AMERICAN MALE55,71055,710PUGH JONG SAND DINSKON PCAFRICAN MALE55,70132,85132,856BOWELL BUILDING CONTINCTONS INCFEMALE MADRITY24,50329,66445,165EQUIFMUNT INTERNATIONAL ITDFEMALE MADRITY33,83228,83735,383PACE SYSTEMS INCASIAN AMERICAN MALE45,606,95351,171BELLA BAGNO INCFEMALE MADRITY23,65328,85755,500MOILTE LICETRICINCFEMALE MADRITY14,95531,57151,600ADRIDIE ALSCHRITTETS INCFEMALE MADRITY46,96745,96746,967COSS LANNIT ARCHITETS INCFEMALE MADRITY46,96746,96046,960RUSH ARCHITETS INCFEMALE MADRITY46,96746,96046,960TITOR KELLY AND BELLUCFEMALE MADRITY45,92746,96145,970TIESUE EXPERSIONE BLECTRICAL INCFEMALE MADRITY46,96746,96346,970HESELELPERSED BLECTRICAL INCFEMALE MADRITY46,96745,97045,970TOTOR VECKATING CORPORATEDFEMALE MADRITY45,72045,92145,970NOVAMED INCJASIA MARRICAN MALE52,92940,71345,92145,921NOVAMED INC DESCINTING CORPORATEDHISANICAR FEMALE45,92145,92145,921RUNROWMENTAL DISCON TISTEM SINCFEMALE MADRITY21,9245,92345,921RUNROWMENTAL DISCON TISTEM SINCFEMALE MADRITY42,9245,92145,921RUNROWMENTAL DISCON TISTEM SINC	WEBB ENGINEERING SERVICES INC				
BOSWELL BUILDING CONTRACTORS INC     FEMALE MAJORITY     23,603     23,664     45,166       EQUIPMENT INFERNATIONAL ITD     FEMALE MAJORITY     53,222     583     53,835       BACLS SYSTEMS INC     ASIAN AMERICAN MALE     45,603     83,105     53,735       BILL AGOND INC     FEMALE MAJORITY     23,953     22,567     52,540       MOUTE ELECTRIC INC     AFRICAN AMERICAN MALE     44,65     6,953     51,141       BISUSH ARCITECTS ILC     FEMALE MAJORITY     19,455     31,551     51,666       ARDORG ASSOCIATES ILC     FEMALE MAJORITY     46,966     17,541     46,969       BOSS BARNEY ARCHTECTS INC     FEMALE MAJORITY     33,836     12,526     46,361       ARCHTECTS STERTERRISE LTD     FEMALE MAJORITY     33,836     12,526     46,361       NOVAMED INC     FEMALE MAJORITY     33,836     12,526     46,361       NOVAMED INC     FEMALE MAJORITY     33,836     12,526     46,361       NOVAMED INC     AFRICAN AMERICAN MALE     25,299     20,718     46,161       NOVAMED INC     AFRICAN AMERICAN MALE     45,933     15,452     45,933       INTON KLILVAND IELL MAJORITY     33,861     12,526     45,934     45,933       INTON KLILVAND ECORATING KORP     FEMALE MAJORITY     22,623     45,526	TERRA DEMOLITION	HISPANIC AMERICAN MALE		,	
EQUIPMENT INTERNATIONAL LTD         FEMALE MADRITY         53,252         53,335           PACE SYSTMS INC         ASIAN AMERICAN MALE         45,630         8,105         53,335           BELLA BACIN TOC         FEMALE MAJORITY         23,933         28,557         52,540           MOLTE ELECTRIC INC         FEMALE MAJORITY         19,495         31,571         51,066           ARDMORE ASSOCATES LLC         ARTICAN AMERICAN FEMALE         30,539         17,511         64,060           ROSS BARNEY ARCHITECTS INC         FEMALE MAJORITY         46,966         -66,963         46,966           ROSS BARNEY ARCHITECTS INC         FEMALE MAJORITY         45,930         46,700         46,700           HELSELEPEPRSON ELECTRICAL INC         FEMALE MAJORITY         33,886         12,526         46,6107           NOVAMED INC CORP         FEMALE MAJORITY         33,886         12,526         46,6107           VIPTOW NEUX AMERICAN MALE         52,399         20,738         46,6107           VIPTOW NEUX AMERICAN MALE         45,933         14,520         45,930           UPROWN DECORATING CORP         HISPANIC AMERICAN MALE         45,933         14,922         45,934           UPROWN DECORATING INCORPORATED         FEMALE MAJORITY         2,052         2,333	PUGH JONES AND JOHNSON PC	AFRICAN AMERICAN MALE	35,951	18,505	54,456
PACE SYSTEMS INC         ASIAN AMERICAN MALE         45,60         8.105         33,735           BELLA BAON INC         FEMALE MAJORIY         23,953         28,567         52,540           BULT BLECTRIC INC         ARRICAN AMERICAN MARIER         44,655         6,953         51,417           BRUSH ARCHITECTS ILC         FEMALE MAJORIY         19,495         31,571         48,006           ARDMORE ASSOCIATES LLC         FEMALE MAJORIY         19,495         31,571         48,056           TUTOR KELLY AND BELL LLC         FEMALE MAJORIY         33,836         12,526         46,361           RUSS BARKIP ARCHITECTS INC         FEMALE MAJORIY         33,836         12,526         46,361           NOVIMEEL CALLICCAL INC         FEMALE MAJORIY         33,836         12,526         46,361           NOVIMEEL CALLICCAL INC         FEMALE MAJORIY         33,836         12,526         46,361           NOVIMEEN INC         ASIAN AMERICAN MALE         52,399         20,718         46,071           UPTOWN DECORDATING CORPORATED         FEMALE MAJORIY         25,29         20,732         45,535           UPTOWN DECORDATING INCORPORATED         FEMALE MAJORIY         2,202         45,330         45,555           WATTS COPY SYSTEMS INC         SIAN AMERICAN FEMALE </td <td>BOSWELL BUILDING CONTRACTORS INC</td> <td>FEMALE MAJORITY</td> <td>24,503</td> <td>29,664</td> <td>54,166</td>	BOSWELL BUILDING CONTRACTORS INC	FEMALE MAJORITY	24,503	29,664	54,166
BELLA BAGNO INC         FEMALE MADRITY         23,053         28,367         23,253           MOUTE ELECTRIC INC         AFRICAN MAERICAN MALE         44,65         6,553         51,171           BRUSH ARCHITEST LUC         FEMALE MADRITY         19,495         31,571         51,066           ARDMORE ASSOCIATES LLC         AFRICAN AMERICAN FEMALE         30,333         17,541         48,066           ITUTON KELL MAD BELL LUC         FEMALE MADRITY         33,836         12,256         46,566           ITUTON KELL MAD BELL LUC         FEMALE MADRITY         33,836         12,526         46,566           ITUTON KELL MAD BELL TICS INC         FEMALE MADRITY         33,836         12,526         46,561           NOVAME DID INC CORPATED         FEMALE MADRITY         33,836         12,526         46,533           UPTOWN DECORATING CORP         HISPANIC AMERICAN MALE         5,533         19,492         45,533           UPTOWN DECORATING INCORPORATED         FEMALE MADRITY         2,275         43,230         45,503           ENVRONMENTICAL DESIGN INTERNATIONAL INC         FEMALE MADRITY         2,275         43,230         45,503           UPTOWN DECORATING INCORPORATED         FEMALE MADRITY         2,275         43,230         45,503           ENVRONMENTATIONALI			53,252	583	53,836
MOLITE ELECTRIC INC         AFRICAN AMERICAN MALE         BAUSS         BAUSS         BAUSS           BRUSH ARCHITECTS LIC         FEMALE MAJORITY         19,495         31,571         51,066           ARDMORE ASSOCATTES LIC         AFRICAN AMERICAN FEMALE         30,539         17,511         46,066           COSS BRAPIC ARCHITECTS INC         FEMALE MAJORITY         46,966         46,006           NOXARE ASSOCATTES LIC         FEMALE MAJORITY         33,836         12,526         46,361           ARCHITECTS INC         FEMALE MAJORITY         34,927         46,161         45,933         45,933         45,933           ANCHITECTS INC         FEMALE MAJORITY         45,933         12,926         45,933         45,933           NOVAMED INC         ASIAN AMERICAN MALE         52,999         20,718         46,017         45,933           UPTOWID DECORATING CORP         HISPANIC AMERICAN MALE         52,933         19,492         45,526           ENVIRONMENTAL DESIGN INTERNATIONAL INC         AFRICAN AMERICAN FEMALE         26,033         19,492         45,526           ENVIRONMENTAL DESIGN INTERNATIONAL INC         FEMALE MAJORITY         2,275         43,320         45,526           ENVIRONMENTAL DESIGN INTERNATIONAL INC         FEMALE MAJORITY         2,363         41					
BRUSH ARCHITECTS LLC         FEMALE MAJORITY         19,450         31,571         51,676           ARDMORE ASSOCIATES LLC         AFRICAN AMERICAN FEMALE         30,539         17,541         48,080           BOSS BAREY ARCHITECTS LLC         FEMALE MAJORITY         46,966         46,700           ILTON KELL VAN DELL LLC         FEMALE MAJORITY         33,836         12,526         46,361           ARCHITECTS INC         FEMALE MAJORITY         33,836         12,526         46,361           ARCHITECTS ENTERPRISE LTD         AFRICAN AMERICAN MALE         52,399         20,718         46,101           NOVAMED INCOR         ASIAN AMERICAN MALE         52,393         45,333         45,333           LIMERED STUDIO INCORPORATED         FEMALE MAJORITY         45,720         43,230         45,536           ENVIRONMENTAL DESIGN INTERNATIONAL INC         FEMALE MAJORITY         2,275         43,230         45,536           ENVIRONMENTAL DESIGN INTERNATIONAL INC         FEMALE MAJORITY         2,062         2,332         45,536           ENVIRONMENTAL DESIGN INTERNATIONAL INC         FEMALE MAJORITY         40,938         40,938         40,938           COTORS TORATED         FEMALE MAJORITY         2,275         43,230         45,509         45,933         45,933         45,					
ARDMORE ASSOCIATES LLC         AFRICAN AMERICAN FEMALE         10,933         11,511         140,003           ROSS BARNEY ARCHTECTS INC         FEMALE MAIORITY         46,966         46,066           TILTON KELLY AND BELL LLC         FEMALE MAIORITY         33,336         12,526         46,6361           ARCHTECTS INC         FEMALE MAIORITY         33,336         12,526         46,6361           ARCHTECTS ENTERPRISE LTD         ARICAN AMERICAN MALE         11,237         34,927         46,164           NOVAMED INC         ARICAN AMERICAN MALE         52,399         20,718         46,017           UPTOWN DECORTING CORP         HEMALE MAIORITY         45,933         45,933         45,933           LIMERED STUDIO INCORPORATED         FEMALE MAIORITY         2,623         19,492         45,526           ENDROMENTAL DESIGN INTERNATIONAL INC         AFRICAN AMERICAN FEMALE         26,033         19,492         45,526           ENDROMENTAL DESIGN INTERNATIONAL INC         AFRICAN AMERICAN FEMALE         2,275         43,230         45,505           ENDROPORATED         FEMALE MAJORITY         2,062         25,332         45,505           ENDROPORATED         FEMALE MAJORITY         20,62         25,332         45,505           EXA CORPORATION         ASIAN AMERICA					
ROSS BARNEY ARCHITECTS INC       FEMALE MAJORITY       46,966       46,070         TILTON KELLY AND BELL LLC       FEMALE MAJORITY       38,363       12,526       46,017         HEISELIEPERSON ELECTRICAL INC       FEMALE MAJORITY       33,836       12,526       46,017         ARCHITECTS ENTERRRISE LDC       AFRICAN MAREICAN MALE       25,299       20,718       46,017         NOVAMED INC       ASIAN AMERICAN MALE       25,299       20,718       46,017         UPTOWN DECORATING CORP       HISPANIC AMERICAN MALE       25,299       20,718       45,933         LURRED STUDIO INCORPORATED       FEMALE MAJORITY       45,720       45,720       45,720         ENVIRONMENTAL DESIGN INTERNATIONAL INC       AFRICAN AMERICAN FEMALE       26,033       19,492       45,556         VATTS CORP SYSTEMS INC       FEMALE MAJORITY       2,052       23,323       45,594         VATTS CORP SYSTEMS INC       FEMALE MAJORITY       2,062       23,326       45,934         COL ENTERPRISES INC       FEMALE MAJORITY       2,062       38,500       41,000         20 CONSULTING INCORPORATED       FEMALE MAJORITY       40,381       40,935         20 CONSULTING INCORPORATED       FEMALE MAJORITY       40,312       40,393         20 CONSULTING INC					
THITON KELLY AND BELL LLCFEMALE MAJORITY46,70046,700HELSELEPPERSON ELECTRICAL INCFEMALE MAJORITY33,83612,52646,640ARCHITECTS ENTERPRISE ITDAFRICAN MAREICAN MALE52,52920,71846,104OVAMED INCASIAN AMERICAN MALE52,52920,71845,933UPTOWN DECORATING CORPHISPANIC AMERICAN MALE45,933				17,541	
HELSELJEPPERSON ELECTRICAL INC       FEMALE MAJORITY       33,836       12,526       46,361         ARCHTA MAREICAN MALE       11,237       34,927       46,164         NOVAMED INC       AFRICAN AMERICAN MALE       52,939       34,927       46,164         UPTOWN DECORATING CORP       HISPANIC.AMERICAN MALE       45,933       45,933         LIMERED STUDIO INCORPORATED       FEMALE MAJORITY       45,720       45,220         ENVIROMMENTAL DESIGN INTERNATIONAL INC       AFRICAN AMERICAN FEMALE       36,033       19,492       45,526         VANTS CORPORATED       FEMALE MAJORITY       2,052       22,332       45,526         ENVER PAINTING AND DECORATING INCORPORATED       FEMALE MAJORITY       20,062       23,332       45,505         VANTS CORPORATION       ASIAN AMERICAN FEMALE       33,60       41,000       43,62       43,62       43,62       43,62       43,632       40,393       40,393       40,938	TILTON KELLY AND BELL LLC	FEMALE MAJORITY	10,500	46,700	
NOVAMED INC         ASIAN AMERICAN MALE         DECEM         OUT         OUT           UPTOWN DECORATING CORP         HISPANIC AMERICAN MALE         45,933         45,033           LIMERED STUDIO INCORPORATED         FEMALE MAJORITY         45,720         45,720           ENVIRONMENTAL DESIGN INTERNATIONAL INC         AFRICAN AMERICAN FEMALE         26,033         19,492         45,526           ENBEE PAINTING AND DECORATING INCORPORATED         FEMALE MAJORITY         20,062         25,332         45,505           WATTS COPY SYSTEMS INC         FEMALE MAJORITY         20,062         25,332         45,603           VATTS COPY SYSTEMS INC         FEMALE MAJORITY         20,062         25,332         45,603           CORDATION         ASIAN AMERICAN FEMALE         43,462         43,462         43,462           EC PUDY AND ASSOCIATES         ASIAN AMERICAN FEMALE         40,938         40,938           20 CONSULTINTS INC         FEMALE MAJORITY         22,420         18,001         40,512           COTTER CONSULTING INC         FEMALE MAJORITY         35,531         4,762         40,235           NUTOYS LEISURE PRODUCTS INC         FEMALE MAJORITY         39,747         39,747         39,747           FUHRMANN ENGINEERING INC         FEMALE MAJORITY         12,600	HELSELJEPPERSON ELECTRICAL INC	FEMALE MAJORITY	33,836		
UPTOWN DECORATING CORP         HISPANIC AMERICAN MALE         15,533         45,933           LIMERED STUDIO INCORPORATED         FEMALE MAJORITY         45,720         45,720           ENVIRONMENTAL DESIGN INTERNATIONAL INC         AFRICAN MALE         26,033         19,492         45,526           ENVIRONMENTAL DESIGN INTERNATIONAL INC         AFRICAN MALERICAN FEMALE         26,033         19,492         45,526           ENBED PAINTING AND DECORATING INCORPORATED         FEMALE MAJORITY         2,775         43,230         45,505           WATTS COPY SYSTEMS INC         FEMALE MAJORITY         20,062         25,332         45,505           WATTS COPY SYSTEMS INC         FEMALE MAJORITY         20,062         25,303         40,908           EC PURDY AND ASSOCIATES         ASIAN AMERICAN FEMALE         3,60         41,000           S20 CONSULTANTS INC         FEMALE MAJORITY         22,420         18,091         40,512           COTTER CONSULTING INC         FEMALE MAJORITY         35,531         4,762         40,235           OCONSULTANTS INC         FEMALE MAJORITY         35,531         4,762         40,235           INTOYS LEISURE PRODUCTS INC         FEMALE MAJORITY         37,473         39,747         39,747           FUHRMANN ENGINEERING INC         FEMALE MAJORITY <td>ARCHITECTS ENTERPRISE LTD</td> <td>AFRICAN AMERICAN MALE</td> <td>11,237</td> <td>34,927</td> <td>46,164</td>	ARCHITECTS ENTERPRISE LTD	AFRICAN AMERICAN MALE	11,237	34,927	46,164
LIMERED STUDIO INCORPORATED         FEMALE MAJORITY         45,720         45,720           ENVIRONMENTAL DESIGN INTERNATIONAL INC         AFRICAN AMERICAN FEMALE         26,033         19,492         45,526           ENBELE PAINTING AND DECORATING INCORPORATED         FEMALE MAJORITY         2,775         43,230         45,505           WATTS COPY SYSTEMS INC         FEMALE MAJORITY         2,062         25,332         45,304           EKLA CORPORATION         ASIAN AMERICAN FEMALE         43,602         43,602         43,602           EC PURDY AND ASSOCIATES         ASIAN AMERICAN FEMALE         2,500         38,500         41,000           520 CONSULTANTS INC         FEMALE MAJORITY         40,938         40,938         40,938           QC ENTERPRISES INC         FEMALE MAJORITY         22,420         18,091         40,512           COTTER CONSULTING INC SUPPLY         FEMALE MAJORITY         39,747         40,938         40,938           GORDON ELECTRIC SUPPLY         FEMALE MAJORITY         39,747         40,938         40,935           FUHRMANN ENGINEERING INC         FEMALE MAJORITY         39,747         39,747         39,747           FUHRMANN ENGINEERING INC         FEMALE MAJORITY         12,600         26,697         39,297           SELECT CONTRACTING LLC	NOVAMED INC	ASIAN AMERICAN MALE	25,299	20,718	46,017
ENVIRONMENTAL DESIGN INTERNATIONAL INC         AFRICAN AMERICAN FEMALE         BORCE			45,933		45,933
ENBEE PAINTING AND DECORATING INCORPORATED         FEMALE MAJORITY         2,275         43,230         45,505           WATTS COPY SYSTEMS INC         FEMALE MAJORITY         20,062         25,332         45,394           EKLA CORPORATION         ASIAN AMERICAN FEMALE         43,462         43,462         43,462           EC PURDY AND ASSOCIATES         ASIAN AMERICAN FEMALE         2,500         38,500         41,000           S20 CONSULTANTS INC         FEMALE MAJORITY         40,938         40,938           QC ENTERPRISES INC         FEMALE MAJORITY         2,420         18,091         40,512           GORDON ELECTRIC ONSULTING INC         FEMALE MAJORITY         35,531         4,762         40,293           GORDON ELECTRIC SUPPLY         FEMALE MAJORITY         39,747         39,747         39,747           FUHRMANN ENGINEERING INC         FEMALE MAJORITY         7,123         32,407         39,530           SELEC CONTRACTING LLC         FEMALE MAJORITY         7,123         32,407         39,530           SELEC CONTRACTING LLC         FEMALE MAJORITY         12,600         26,697         39,297           LA GRANGE CRANE SERVICE INC         FEMALE MAJORITY         13,430         37,430         37,430           DASHCOINC         FEMALE MAJORITY					
WATTS COPY SYSTEMS INC         FEMALE MAJORITY         20,062         25,332         45,394           EKLA CORPORATION         ASIAN AMERICAN FEMALE         43,462         43,462         43,462           EC PURDY AND ASSOCIATES         ASIAN AMERICAN FEMALE         2,500         38,500         41,000           S20 CONSULTANTS INC         FEMALE MAJORITY         40,938         40,938         40,938           QC ENTERPRISES INC         FEMALE MAJORITY         22,420         18,091         40,512           COTTER CONSULTING INC         FEMALE MAJORITY         35,531         4,762         40,293           GORDON ELECTRIC SUPPLY         FEMALE MAJORITY         40,140         95         40,235           NUTOYS LEISURE PRODUCTS INC         FEMALE MAJORITY         39,747         39,747         39,747           FUHRMANN ENGINEERING INC         FEMALE MAJORITY         7,123         32,407         39,501           SELECT CONTRACTING LLC         FEMALE MAJORITY         7,735         37,735         37,735           LA GRANGE CRANE SERVICE INC         FEMALE MAJORITY         37,735         37,430         37,430           DASHCOINC         FEMALE MAJORITY         37,735         37,735         37,735           MUNDO ELECTRICAL CO INC         HISPANIC AMERICAN MALE </td <td></td> <td></td> <td></td> <td></td> <td></td>					
EKA CORPORATION         ASIAN AMERICAN FEMALE         13,462         43,462           EC PURDY AND ASSOCIATES         ASIAN AMERICAN FEMALE         2,500         38,500         41,000           520 CONSULTANTS INC         FEMALE MAJORITY         40,938         40,938           QC ENTERPRISES INC         FEMALE MAJORITY         22,420         18,091         40,512           COTTER CONSULTING INC         FEMALE MAJORITY         35,531         4,762         40,293           GORDON ELECTRI SUPPLY         FEMALE MAJORITY         39,747         39,747         39,747           SUBLECTRI SUPPLY         FEMALE MAJORITY         12,600         26,697         39,297           FUHRMANN ENGINEERING INC         FEMALE MAJORITY         12,600         26,697         39,297           FUHRMANN ENGINEERING LLC         FEMALE MAJORITY         12,600         26,697         39,297           SELECT CONTRACTING LLC         FEMALE MAJORITY         37,735         37,735           DASHCOINC         FEMALE MAJORITY         37,735         37,735           MUNDO ELECTRICAL CO INC         HISPANIC AMERICAN MALE         37,379         37,379           EMM ELECTRICAL CO INC         HISPANIC AMERICAN MALE         37,379         37,379           MUNDO ELECTRICAL CONTRACTING					
EC PURDY AND ASSOCIATES         ASIAN AMERICAN FEMALE         3,0,0         41,000           S20 CONSULTANTS INC         FEMALE MAJORITY         40,938         40,938           QC ENTERPRISES INC         FEMALE MAJORITY         22,420         18,091         40,512           COTTER CONSULTING INC         FEMALE MAJORITY         35,531         4,762         40,233           GORDON ELECTRIC SUPPLY         FEMALE MAJORITY         40,140         95         40,233           GORDON ELECTRIC SUPPLY         FEMALE MAJORITY         39,747         39,747         39,747           FUHRMANN ENGINEERING INC         FEMALE MAJORITY         7,123         32,407         39,530           SELECT CONTRACTING LIC         FEMALE MAJORITY         12,600         26,697         39,297           FUHRMANN ENGINEERING INC         FEMALE MAJORITY         12,600         26,697         39,297           SELECT CONTRACTING LIC         FEMALE MAJORITY         12,600         26,697         39,297           DASHCOINC         FEMALE MAJORITY         37,735         37,735         37,735           MUNDO ELECTRICAL CO INC         HISPANIC AMERICAN MALE         37,379         37,379           EMM ELECTRICAL CO INC         HISPANIC AMERICAN MALE         37,379         37,379				25,332	
S20 CONSULTATIS INC         FEMALE MAJORITY         40,938         40,938           QC ENTERPRISES INC         FEMALE MAJORITY         22,420         18,091         40,512           COTTER CONSULTING INC         FEMALE MAJORITY         35,531         4,762         40,293           GORDON ELECTRIC SUPPLY         FEMALE MAJORITY         40,140         95         40,235           NUTOYS LEISURE PRODUCTS INC         FEMALE MAJORITY         39,747         39,747         39,747           FUHRMANN ENGINEERING INC         FEMALE MAJORITY         7,123         32,407         39,530           SELECT CONTRACTING LLC         FEMALE MAJORITY         12,600         26,697         39,297           LA GRANGE CRANE SERVICE INC         FEMALE MAJORITY         37,735         37,735         37,735           MUNDO ELECTRICAL CO INC         HISPANIC AMERICAN MALE         37,379         37,379         37,379           EMM ELECTRICAL CO INC         FEMALE MAJORITY         36,244         36,244         36,244				38 500	
QC ENTERPRISES INCFEMALE MAJORITY22,22018,09140,512COTTER CONSULTING INCFEMALE MAJORITY35,5314,76240,293GORDON ELECTRIC SUPPLYFEMALE MAJORITY40,1409540,235NUTOYS LEISURE PRODUCTS INCFEMALE MAJORITY39,74739,74739,747FUHRMANN ENGINEERING INCFEMALE MAJORITY7,12332,40739,501SELECT CONTRACTING LLCFEMALE MAJORITY12,60026,69739,297LA GRANGE CRANE SERVICE INCFEMALE MAJORITY37,75337,753MUNDO ELECTRICAL CO INCHISPANIC AMERICAN MALE37,37937,379EMME LECTRIC INC/MORAN ELECTRICAL CONTRACTINGFEMALE MAJORITY36,24436,244			2,500		
COTTER CONSULTING INCFEMALE MAJORITY35,5314,62240,293GORDON ELECTRIC SUPPLYFEMALE MAJORITY40,1409540,235NUTOYS LEISURE PRODUCTS INCFEMALE MAJORITY39,74739,74739,747FUHRMANN ENGINEERING INCFEMALE MAJORITY7,12332,40739,530SELECT CONTRACTING LLCFEMALE MAJORITY12,60026,69739,297LA GRANGE CRANE SERVICE INCFEMALE MAJORITY37,75537,755DASHCONCFEMALE MAJORITY37,75537,759MUNDO ELECTRICAL CO INCISPANIC AMERICAN MALE37,37937,379EMME LECTRICI INC/MORAN ELECTRICAL CONTRACTINGFEMALE MAJORITY36,24436,244	QC ENTERPRISES INC	FEMALE MAJORITY	22,420		
NUTOYS LEISURE PRODUCTS INC         FEMALE MAJORITY         39,747         39,747         39,747           FUHRMANN ENGINEERING INC         FEMALE MAJORITY         7,123         32,407         39,530           SELECT CONTRACTING LLC         FEMALE MAJORITY         12,600         26,697         39,297           LA GRANGE CRANE SERVICE INC         FEMALE MAJORITY         18,954         20,007         38,961           DASHCOINC         FEMALE MAJORITY         37,735         37,735         37,735           MUNDO ELECTRICAL CO INC         HISPANIC AMERICAN MALE         37,430         37,379         37,379           MBB ENTERPRISES OF CHICAGO INC         FEMALE MAJORITY         36,244         36,244         36,244	COTTER CONSULTING INC	FEMALE MAJORITY			
FUHRMANN ENGINEERING INCFEMALE MAJORITY7,12332,40739,530SELECT CONTRACTING LLCFEMALE MAJORITY12,60026,69739,297LA GRANGE CRANE SERVICE INCFEMALE MAJORITY18,95420,00738,961DASHCOINCFEMALE MAJORITY37,73537,735MUNDO ELECTRICAL CO INCHISPANIC AMERICAN MALE37,43037,430EMM ELECTRIC INC/MORAN ELECTRICAL CONTRACTINGFEMALE MAJORITY36,24436,244	GORDON ELECTRIC SUPPLY	FEMALE MAJORITY		95	
SELECT CONTRACTING LLCFEMALE MAJORITY12,60026,69739,297LA GRANGE CRANE SERVICE INCFEMALE MAJORITY18,95420,00738,961DASHCOINCFEMALE MAJORITY37,73537,735MUNDO ELECTRICAL CO INCHISPANIC AMERICAN MALE37,43037,430EMM ELECTRIC INC/MORAN ELECTRICAL CONTRACTINGFEMALE MAJORITY37,37937,379MBB ENTERPRISES OF CHICAGO INCFEMALE MAJORITY36,24436,244				39,747	39,747
LA GRANGE CRANE SERVICE INC         FEMALE MAJORITY         18,954         20,007         38,961           DASHCOINC         FEMALE MAJORITY         37,735         37,735           MUNDO ELECTRICAL CO INC         HISPANIC AMERICAN MALE         37,430         37,430           EMM ELECTRICAL CO INC         FEMALE MAJORITY         37,379         37,379           MBB ENTERPRISES OF CHICAGO INC         FEMALE MAJORITY         36,244         36,244				32,407	
DASHCOINC         FEMALE MAJORITY         37,35         37,35           MUNDO ELECTRICAL CO INC         HISPANIC AMERICAN MALE         37,430         37,430           EMM ELECTRICAL CO INC         FEMALE MAJORITY         37,379         37,379           MBB ENTERPRISES OF CHICAGO INC         FEMALE MAJORITY         36,244         36,244					
MUNDO ELECTRICAL CO INCHISPANIC AMERICAN MALE37,43037,430EMM ELECTRIC INC/MORAN ELECTRICAL CONTRACTINGFEMALE MAJORITY37,37937,379MBB ENTERPRISES OF CHICAGO INCFEMALE MAJORITY36,24436,244				20,007	
EMM ELECTRIC INC/MORAN ELECTRICAL CONTRACTINGFEMALE MAJORITY37,37937,379MBB ENTERPRISES OF CHICAGO INCFEMALE MAJORITY36,24436,244			37,735		
MBB ENTERPRISES OF CHICAGO INC     FEMALE MAJORITY     36,244       36,244			27.20	37,430	
50,244 50,244					
		HISPANIC AMERICAN MALE	36,244 33,272	1,908	36,244 35,179

VENDOR NAME	Minority-Category	FY18 Q1 (Through 9/30/2017)	FY18 Q2 (Through 12/31/2017)	FY18 (Through 12/31/2017)
SPRUCE TECHNOLOGY INCORPORATED	ASIAN AMERICAN MALE	34,563		34,563
DOYLE AND ASSOCIATES		34,508		34,508
CJ DISTRIBUTION INC		34,418		34,418
RES CONSTRUCTION INC SANCHEZ AND DANIELS AND HOFFMAN LLP	HISPANIC AMERICAN FEMALE HISPANIC AMERICAN MALE	10,980	23,401	34,381
MIDDLETON CONSTRUCTION CONSULTING OF ILLINOIS LLC	DISABLED/SHELTERED/REHABILITATION	11,034	22,998	34,032
MYLEER CORPORATION	AFRICAN AMERICAN FEMALE	8,875	25,100	33,975
GSG CONSULTANTS INC	HISPANIC AMERICAN MALE	24,223	9,084 32,764	33,306 32,764
MCGUIRE IGLESKI AND ASSOCIATES INCORPORATED	FEMALE MAJORITY	11,643	19,497	32,764
AMAZING EDIBLES LTD	HISPANIC AMERICAN FEMALE	9,485	21,642	31,126
PROFESSIONAL DYNAMIC NETWORK INC	AFRICAN AMERICAN MALE	18,794	11,508	30,302
ROCK SOLID	AFRICAN AMERICAN FEMALE		30,244	30,244
MIDWEST METALS INC	FEMALE MAJORITY	30,078		30,078
VISTARA CONSTRUCTION SERVICES INC	ASIAN AMERICAN FEMALE		29,725	29,725
DUST EM CLEAN MAINTENANCE COMPANY INC	AFRICAN AMERICAN FEMALE	29,692		29,692
LIVEWIRE ELECTRICAL SYSTEMS INCORPORATED	AFRICAN AMERICAN MALE	27,845		27,845
PHOENIX BUSINESS SOLUTIONS LLC	FEMALE MAJORITY	2,318	25,500	27,819
ADAMS PAINTING COMPANY	AFRICAN AMERICAN MALE	23,676	4,104	27,780
JEET INCORPORATED	FEMALE MAJORITY	17,020	10,728	27,748
M AND G GRAPHICS INC	FEMALE MAJORITY	22,895	4,800	27,695
SUPERIOR FLOOR COVERING INCORPORATED	FEMALE MAJORITY	6,814	20,546	27,360
CANDEO CONSULTING INCORPORATED	FEMALE MAJORITY	27,000		27,000
DESIGN AIR INC	AFRICAN AMERICAN MALE		26,889	26,889
EVERGREEN SUPPLY CO	FEMALE MAJORITY	26,672		26,672
PMJ ENTERPRISES INC	HISPANIC AMERICAN MALE AFRICAN AMERICAN MALE		26,652	26,652
GIVSCO CONSTRUCTION DYNAMIX ENGINEERING LTD	AFRICAN AMERICAN MALE	24,731	1,686	26,417
CIVIL DESIGN INC	FEMALE MAJORITY	15,589	10,122	25,711
OCCUPATIONAL TRAINING AND SUPPLY INC	FEMALE MAJORITY	13,050 19,632	11,400 4,790	24,450 24,422
WE'RE CLEANING INC	AFRICAN AMERICAN FEMALE	19,032	12,104	24,422 24,140
ALTUSWORKS INCORPORATED	FEMALE MAJORITY	3,535	20,368	23,903
PROGRESSIVE INDUSTRIES INC	FEMALE MAJORITY	13,520	10,270	23,790
AC GENTROL INCORPORATED	ASIAN AMERICAN MALE	7,774	15,788	23,563
ALARIS GROUP INCORPORATED	FEMALE MAJORITY	23,196	-,	23,196
BPI TESTING LLC	FEMALE MAJORITY	450	22,719	23,169
BAUTISTA ELECTRIC ENTERPRISES INC	HISPANIC AMERICAN MALE		22,915	22,915
TERRY GUEN DESIGN ASSOCIATES INC	ASIAN AMERICAN FEMALE	21,460	1,450	22,910
CHICAGO COMMUNICATIONS LLC	FEMALE MAJORITY	22,742		22,742
CHICAGO COMMERCIAL INSTALLATION INC	ASIAN AMERICAN FEMALE	7,575	14,999	22,574
PROFASTS INC	HISPANIC AMERICAN MALE	21,429	169	21,598
MATRIX ENGINEERING CORPORATION	AFRICAN AMERICAN MALE	18,909	2,368	21,277
GO PROMOTIONS INC	FEMALE MAJORITY	21,140		21,140
HANNO WEBER ASSOCIATES ARCHITECTUREURBAN DESIGN	HISPANIC AMERICAN MALE	16,873	4,178	21,051
PRODUCTION DISTRIBUTION COMPANIES	AFRICAN AMERICAN MALE	5,088	15,881	20,970
TRC WORLDWIDE ENGINEERING INC	ASIAN AMERICAN MALE	18,666	1,930	20,597
MAESTROS VENTURES LLC RELIABLE ENVIRONMENTAL SOLUTIONS INCORPORATED			18,959	18,959
		7,887	9,867	17,754
MSM SOLUTIONS INC KSID INTERIORS INC	AFRICAN AMERICAN MALE FEMALE MAJORITY	17,605		17,605
UPLAND DESIGN LTD	FEMALE MAJORITY	2,846	14,400	17,246
URBAN WORKS LTD	HISPANIC AMERICAN FEMALE	8,787	8,253	17,040
MACON RESOURCES INC	DISABLED/SHELTERED/REHABILITATION	9,171	16,801 6,699	16,801 15,869
SLG INNOVATION INC	AFRICAN AMERICAN MALE	5,171	15,740	15,740
DEN CONSTRUCTION MANAGEMENT LLC DBA DENCO	HISPANIC AMERICAN MALE	15,215	15,740	15,215
ACACIA FINANCIAL GROUP INC	FEMALE MAJORITY	7,500	7,500	15,000
CENSEO GROUP LLC	FEMALE MAJORITY	7,500	15,000	15,000
GALAXY ENVIRONMENTAL INC	HISPANIC AMERICAN MALE	14,895	10,000	14,895
JOSAM ACQUISITIONS LLC/GOOD TO GO FOOD	FEMALE MAJORITY	8,251	6,509	14,760
A-PRO EXECS LLC	AFRICAN AMERICAN FEMALE	14,501	.,	14,501
GRANT LAW LLC	AFRICAN AMERICAN MALE	3,852	10,444	14,296
TAC CONSTRUCTION COMPANY	FEMALE MAJORITY	13,233		13,233
EXPRESS BUSINESS PRODUCTS LLC	FEMALE MAJORITY	7,712	5,402	13,115
BRIDGEWAY INCORPORATED	DISABLED/SHELTERED/REHABILITATION	12,586		12,586
NEW ERA PAINTING INC	HISPANIC AMERICAN FEMALE		12,150	12,150
HYGIENEERING INC	FEMALE MAJORITY	12,091		12,091
MORRISSEY CONTRACTING	FEMALE MAJORITY	3,060	8,901	11,961
ANNE KUSTNER LIGHTING DESIGN LTD	FEMALE MAJORITY		11,900	11,900
CR SCHMIDT INC	FEMALE MAJORITY	11,828		11,828
CHRISTY WEBBER AND CO/CHRISTY WEBBER LANDSCAPES	FEMALE MAJORITY	11,110	580	11,690
TOVAR SNOW PROFESSIONALS INC	HISPANIC AMERICAN MALE	11,597		11,597
ENCORE UNLIMITED LLC	FEMALE MAJORITY	10,985		10,985
KEYBOARD ENTERPRISES DEVELOPMENT INC	AFRICAN AMERICAN MALE	9,720	1,188	10,908
CALUMET DECORATING SERVICE INC	FEMALE MAJORITY	10,571	308	10,879

VENDOR NAME	Minority-Category	FY18 Q1 (Through 9/30/2017)	FY18 Q2 (Through 12/31/2017)	FY18 (Through 12/31/2017)
STRUCTURE DESIGNS INC	AFRICAN AMERICAN MALE		10,663	10,663
MILLER ENTERPRISE GROUP LLC	AFRICAN AMERICAN MALE		10,125	10,125
SIEBERT CONSTRUCTION MILLWORK INC	FEMALE MAJORITY	9,100		9,100
VISION PAINTING DECORATING SERVICES INCORPORATED	AFRICAN AMERICAN MALE	9,000		9,000
GARCES PLUMBING CONTRACTORS			8,870	8,870
CHEMCO INDUSTRIES INC		8,510		8,510
		8,448		8,448
FIRE STOP TECHNOLOGIES INC BAYSINGER DESIGN GROUP INC	FEMALE MAJORITY FEMALE MAJORITY	8,354		8,354
LEEDER FURNITURE LLC	FEMALE MAJORITY	8,258		8,258
QUERCUS CONSULTING INC	FEMALE MAJORITY	8,175		8,175
SITE DESIGN GROUP LTD	ASIAN AMERICAN MALE	8,000 7,873		8,000 7,873
BURKE BURNS AND PINELLI LTD	FEMALE MAJORITY	5,238	2,488	7,726
MJB DECORATINGINC	FEMALE MAJORITY	3,139	4,275	7,720
FORWARD SPACE	FEMALE MAJORITY	7,135	4,275	7,135
NEAL AND LEROY LLC	AFRICAN AMERICAN MALE	7,088		7,088
EVERYTHING DIVISION 12 INC	FEMALE MAJORITY	7,000		7,000
ROGARDS OFFICE PRODU	FEMALE MAJORITY	6,937		6,937
DEKAYO CORPORATION	HISPANIC AMERICAN MALE	6,899		6,899
YOUR PARTNER PROMOTIONS INC	FEMALE MAJORITY	6,395		6,395
LEVEL1 GLOBAL SOLUTIONS LLC	AFRICAN AMERICAN MALE	6,105	135	6,240
BOYE JANITORIAL SERVICE	AFRICAN AMERICAN MALE	975	5,175	6,150
AUTUMN CONSTRUCTION SERVICES INC	FEMALE MAJORITY	575	5,831	5,831
ACCURATE BIOMETRICS INCORPORATED	FEMALE MAJORITY	405	5,369	5,774
CONSTRUCTION CAD SOLUTIONS	AFRICAN AMERICAN MALE	100	5,693	5,693
CORPORATE CONCEPTS INC	FEMALE MAJORITY	5,638	3,033	5,638
NAK-MAN CORP	ASIAN AMERICAN MALE	5,456		5,456
ILLINI FIRE EQUIPMENT CO INC	FEMALE MAJORITY	3,997	1,388	5,385
MILHOUSE ENGINEERING AND CONSTRUCTION INC	AFRICAN AMERICAN MALE	5,357	_,	5,357
WRF ENGINEERS LLC	FEMALE MAJORITY	4,377	741	5,118
COMMUNITY SUPPORT SYSTEMS	DISABLED/SHELTERED/REHABILITATION	3,150	1,890	5,040
ACTION BAG COMPANY	FEMALE MAJORITY	2,205	2,644	4,849
LAKE SHORE BUSINESS FORMS CO	FEMALE MAJORITY	1,493	3,138	4,631
HIGH RISE SECURITY	HISPANIC AMERICAN MALE	4,599		4,599
IMPACT SOLUTIONS INC	FEMALE MAJORITY	3,938	624	4,562
WORLD OF PROMOTIONS	FEMALE MAJORITY		4,407	4,407
LESTER AND ROSALIE ANIXTER CENTER	DISABLED/SHELTERED/REHABILITATION	2,832	1,329	4,161
LANDSCAPE SOLUTIONS LLC	FEMALE MAJORITY	2,000	2,000	4,000
HI-TEK ENVIRONMENTAL INC/STAT ANALYSIS CORP	ASIAN AMERICAN MALE	3,170	751	3,921
CUSTOM ENGINEERING INC	AFRICAN AMERICAN MALE	3,746	131	3,877
KAIZEN HEALTH	FEMALE MAJORITY		3,778	3,778
PROTYPE PRINTING INCORPORATED	FEMALE MAJORITY	3,624		3,624
YAGLA ENGINEERING SERVICES INC	FEMALE MAJORITY	3,385		3,385
RADA ARCHITECTS LTD	FEMALE MAJORITY	1,923	1,282	3,206
CPMH CONSTRUCTION INC	HISPANIC AMERICAN MALE	3,189		3,189
POOL ADMINISTRATORS INCORPORATED	FEMALE MAJORITY	3,142		3,142
ACTIVE ELECTRICAL SUPPLY COMPANY INC	FEMALE MAJORITY	2,958		2,958
PERFORMANCE MECHANICAL CONTRACTORS INC	FEMALE MAJORITY		2,926	2,926
LASER INNOVATIONS INC	DISABLED/SHELTERED/REHABILITATION	2,865		2,865
CRYSTAL CHEM INCORPORATED	ASIAN AMERICAN FEMALE	870	1,920	2,790
EVERLIGHTS INCORPORATED	FEMALE MAJORITY	1,269	1,514	2,783
MICRO CITY	ASIAN AMERICAN MALE	2,700		2,700
HILTON PUBLISHING CO, INC	AFRICAN AMERICAN MALE		2,562	2,562
ROMERO STEEL COMPANY INC	HISPANIC AMERICAN MALE		2,457	2,457
INTERNATIONAL TEST BALANCE INC	FEMALE MAJORITY		2,322	2,322
EMED MEDICAL COMPANY	AFRICAN AMERICAN MALE		2,229	2,229
AUDREY J WEINSTEIN DBA A WEINSTEIN AND ASSOCIATES	FEMALE MAJORITY	1,066	1,158	2,224
CARNOW CONIBEAR ASSOC LTD	FEMALE MAJORITY		2,100	2,100
SYNNOV GROUP INC	ASIAN AMERICAN FEMALE		2,000	2,000
TECNICA ENVIRONMENTAL SERVICES INC	HISPANIC AMERICAN MALE		1,863	1,863
DIRECTIONS UNLIMITED INC/PROMOPARTNERS	FEMALE MAJORITY	1,847		1,847
PROGRESSIVE ELECTRIC INC	FEMALE MAJORITY	1,802		1,802
MEDICAL EXPRESS AMBULANCE SERVICE INCORPORATED	AFRICAN AMERICAN FEMALE	1,758		1,758
THG FOODS INC/FOUR COURSES CATERING		1,628		1,628
SOUTHWEST SPRING INC	FEMALE MAJORITY	1,586		1,586
MULTILINGUAL CONNECTIONS LLC	FEMALE MAJORITY	1,297	220	1,516
BIENALI PROMOTIONS LLC	HISPANIC AMERICAN FEMALE		1,395	1,395
RD MCMILLEN ENTERPRISES INCORPORATED		1,365		1,365
MASSIE MASSIE ASSOCIATES INC		1,174	131	1,305
NETA SCIENTIFIC INC		1,216		1,216
J AVE DEVELOPMENT INC	HISPANIC AMERICAN MALE	1,200		1,200
LAGRANGE CRANE SERVICE INC			1,200	1,200
HUGH LIGHTING DESIGN LLC	ASIAN AMERICAN MALE	1,192		1,192

VENDOR NAME	Minority-Category	FY18 Q1 (Through 9/30/2017)	FY18 Q2 (Through 12/31/2017)	FY18 (Through 12/31/2017)
HALLAGAN OFFICE SUPPLY	FEMALE MAJORITY		1,160	1,160
UCP LAND OF LINCOLN	DISABLED/SHELTERED/REHABILITATION	1,130		1,130
RENARD LIMITED LLC/SHRED AUTHORITY	AFRICAN AMERICAN MALE	1,025		1,025
R D MCMILLEN ENTERPRIS	FEMALE MAJORITY	886		886
IYA FOODS LLC	AFRICAN AMERICAN FEMALE		864	864
LINJEN PROMOTIONS INC	FEMALE MAJORITY	678		678
D A S CONSULTING SERVICES LLC	ASIAN AMERICAN FEMALE	636		636
BJ'S TRANSPORTATION INC	AFRICAN AMERICAN FEMALE		600	600
MCDONOUGHWHITLOW PC	FEMALE MAJORITY	577		577
TETRA MEDICAL SUPPLY CORP	FEMALE MAJORITY	325	216	540
HJKESSLER ASSOCIATES INC	FEMALE MAJORITY		510	510
QURIOSITY PRODUCTIONS LLC	AFRICAN AMERICAN MALE	500		500
EXTENDED HOME LIVING SERVICES INCORPORATED	FEMALE MAJORITY	450		450
DOCU-SHRED INCORPORATED	FEMALE MAJORITY		375	375
DTI OF ILLINOIS INC	HISPANIC AMERICAN MALE	358		358
CUSHING COMPANY	FEMALE MAJORITY	300		300
EFFICIENCY REPORTING	FEMALE MAJORITY	300		300
HANSON INFORMATION SYSTEMS INCORPORATED	FEMALE MAJORITY	270		270
OMAR MEDICAL SUPPLIES INCORPORATED	AFRICAN AMERICAN MALE	238		238
MODE ARCHITECTS PC	ASIAN AMERICAN MALE		164	164
MIDWEST EDUCATIONAL FURNISHINGS INC	FEMALE MAJORITY	101		101
CARSTENS INC	FEMALE MAJORITY		64	64
A MAESTRANZI SONS KNIFE SERVICES LLC	HISPANIC AMERICAN MALE	30		30
STILES OFFICE SOLUTIONS INC	FEMALE MAJORITY		0	0
	TOTAL	20,128,421	13,803,378	33,931,799