

FY 2019 Operations Budget Summary

Prepared for presentation to the Board of Trustees September 27, 2018

🔳 🚥 🛓 🛛 University of Illinois System



FISCAL YEAR 2019

SYSTEM-WIDE OPERATING BUDGET:

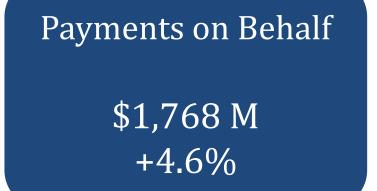
\$6.83 billion +\$298.3M (+4.6%) from 2018

Growing, Diversified Revenue Sources

Benefit Payments Made by State

BUDGET COMPRISES THREE COMPONENTS

Total FY19 Budget: \$6,829 M

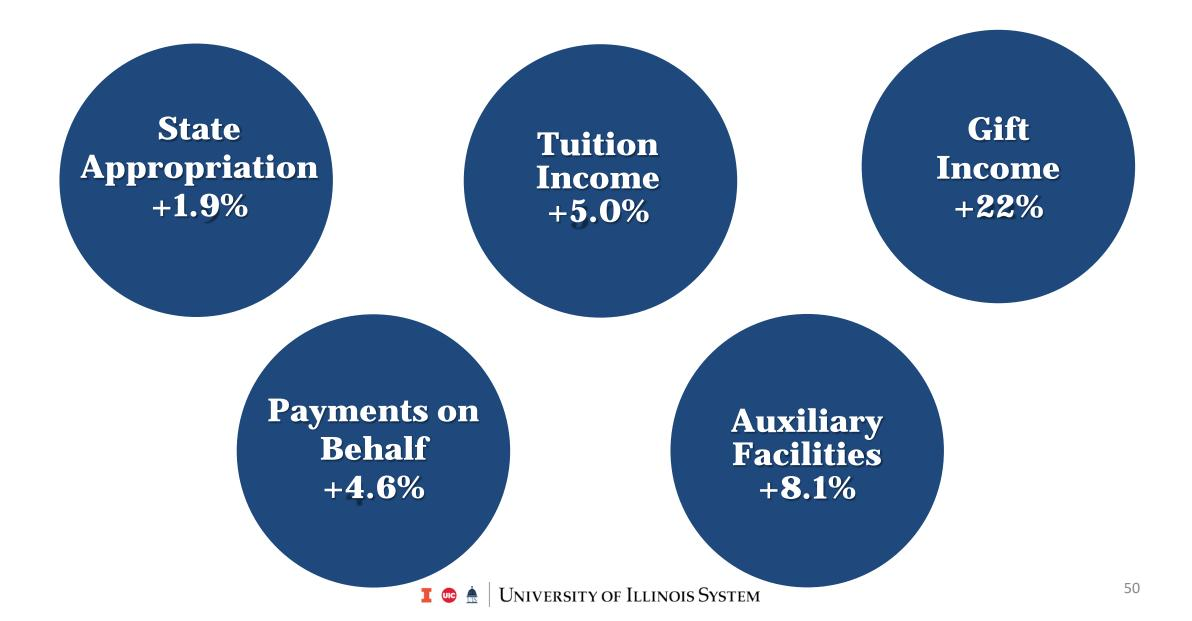


Restricted Funds \$2,798 M +5.1%

Unrestricted Funds

\$2,263 M +3.9%

KEY REVENUE CHANGES



UNRESTRICTED FUNDS



State Appropriation	\$600.4 M
Tuition and Fees	\$1,304.9 M
Cost Recovery	\$253.0 M
Royalties	\$35.2 M
Allowances	\$69.6 M
Total	\$2,263.1 M

Tuition Accounts for 58% of Unrestricted Funds State Appropriation Provides 26% of Unrestricted Funds



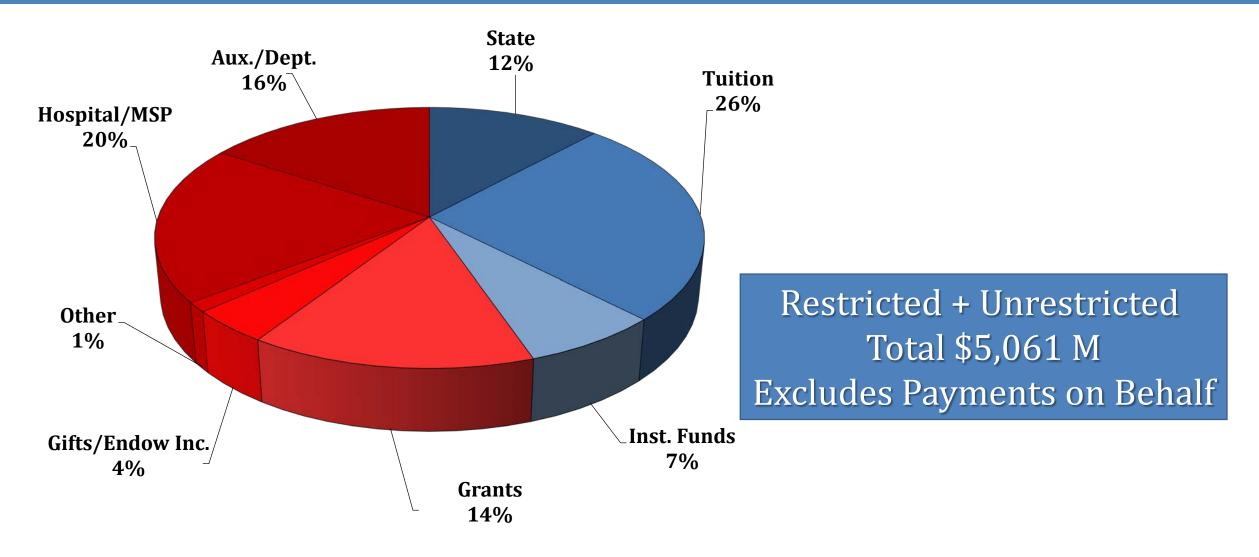
RESTRICTED FUNDS



Sponsored Projects	\$734.8 M
Gift Income	\$211.4 M
Patient Care	\$993.4 M
Auxiliaries	\$796.6 M
Other	\$61.4 M
Total	\$2,797.6 M

Patient Care Accounts for 36% of Unrestricted Funds

DIVERSIFIED REVENUE SOURCES

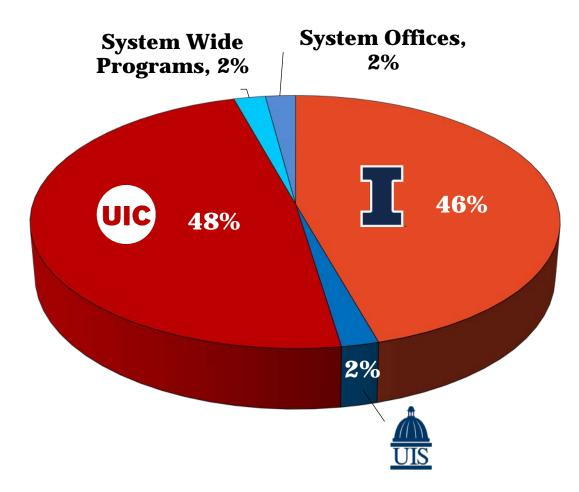


Institutional Fund includes cost recovery, royalties and allowances

FISCAL YEAR 2019 – BUDGET BY UNIVERSITY

\$5.061 Billion

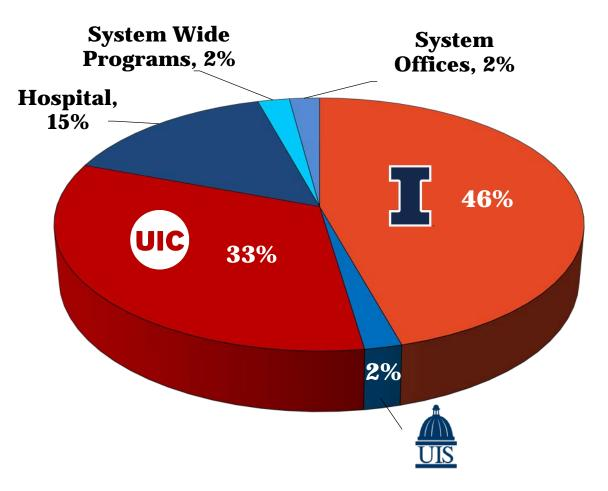
(excluding payments on behalf)



FISCAL YEAR 2019 – BUDGET BY UNIVERSITY

\$5.061 Billion


(excluding payments on behalf)



\$2,585.9 M 51% OF TOTAL +3.7% over FY18

Note: Total excludes payments on behalf

EXPENSE CATEGORY CHANGES



MAJOR EXPENSE BUDGET CATEGORIES

Category	Amount	Percent of Total
Salaries & Benefits	\$2,586 M	51%
Contractual Services	\$737 M	15%
Debt/Capital Transfers	\$426 M	8%
Scholarships	\$335 M	7%
Utilities/Maintenance	\$284 M	6%
Materials/Supply	\$269M	5%



KEY CHALLENGES

- Ensure Investments in Priorities
 - Faculty Hiring
 - Student Aid & Scholarships
 - Physical Infrastructure
- Key Parameters
 - Stable State Funding
 - Enrollment Growth
 - Maintain Fund Raising Momentum
 - Expense Control

